

Review of Education Vol. 6, No. 3, October 2018, pp. 209–263

School-based interventions for attentiondeficit/hyperactivity disorder: A systematic review with multiple synthesis methods

Darren A. Moore^{a,*}, Abigail E. Russell^b, Justin Matthews^c, Tamsin J. Ford^b, Morwenna Rogers^c, Obioha C. Ukoumunne^c, Dylan Kneale^d, Jo Thompson-Coon^c, Katy Sutcliffe^d, Michael Nunns^c, Liz Shaw^c and Ruth Gwernan-Jones^c

^aGraduate School of Education, University of Exeter, Exeter, UK, ^bChild Mental Health, University of Exeter Medical School, University of Exeter, Exeter, UK, ^cNIHR CLAHRC South West Peninsula (PenCLAHRC), University of Exeter Medical School, University of Exeter, Exeter, UK, ^dEPPI-Centre, Social Science Research Unit, UCL Institute of Education, University College London, London, UK

Non-pharmacological interventions for attention-deficit/hyperactivity disorder are useful treatments, but it is unclear how effective school-based interventions are for a range of outcomes and which features of interventions are most effective. This paper systematically reviews randomised controlled trial evidence of the effectiveness of interventions for children with ADHD in school settings. Three methods of synthesis were used to explore the effectiveness of interventions, whether certain types of interventions are more effective than others and which components of interventions lead to effective academic outcomes. Twenty-eight studies (n = 1807) were included in the review. Eight types of interventions were evaluated and a range of different ADHD symptoms, difficulties and school outcomes were assessed across studies. Meta-analyses demonstrated beneficial effects for interventions that combine multiple features (median effect size g = 0.37, interquartile range 0.32, range 0.09-1.13) and suggest some promise for daily report card interventions (median g = 0.62, IQR = 0.25, range 0.13–1.62). Meta-regression analyses did not give a consistent message regarding which types of interventions were more effective than others. Finally, qualitative comparative analysis demonstrated that self-regulation and one-to-one intervention delivery were important components of interventions that were effective for academic outcomes. These two components were not sufficient though; when they appeared with personalisation for individual recipients and delivery in the classroom, or when interventions did not aim to improve child relationships, interventions were effective. This review provides updated information about the effectiveness of non-pharmacological interventions specific to school settings and gives tentative messages about important features of these interventions for academic outcomes.

Introduction

ADHD

Attention deficit/hyperactivity disorder (ADHD) is a neurodevelopmental disorder with a prevalence in childhood community samples between 1.5% and 7.2%

^{*}Corresponding author. Graduate School of Education, University of Exeter, St Lukes, Exeter, Devon, EX1 2LU, UK.E-mail: d.moore@exeter.ac.uk

worldwide, (American Psychiatric Association, 2013; Russell et al., 2014; Thomas et al., 2015; Sayal et al., 2017). ADHD is diagnosed when an individual displays impairing levels of hyperactivity, impulsivity and/or inattention across settings that persist for longer than 6 months (American Psychiatric Association, 2013), and is more common in males (e.g. Hire et al., 2018). The cause of ADHD is complex: both genetic and environmental risk factors interact to produce the core symptoms, although the severity of expression of the core symptoms is distributed throughout the population. Some children who do not meet full diagnostic criteria for ADHD can still be impaired by high symptom levels (Faraone et al., 2015). Diagnostically, ADHD has three subtypes: primarily inattentive (approximately 30% of diagnosed individuals), primarily hyperactive/impulsive (<10%) and combined (approx. 60%) where the individual has both inattentive and hyperactive/impulsive symptoms (Reale et al., 2017).

Although ADHD is clinically conceptualised as one disorder, children with the core symptoms may have different underlying neuropsychological profiles. The extent of symptoms and other difficulties vary widely under the same diagnostic umbrella. The theoretical understanding of ADHD has evolved over time. Barkley (1997) posited that symptoms were the result of an underlying core deficit in executive functions, e.g. working memory, planning and attentional flexibility, in particular, a deficit in inhibitory control processes that manifest as a lack of self-control and inability to selfregulate. A second theory, characterised by 'delay aversion' (Sonuga-Barke, 2003), was based on observations that children with ADHD prefer smaller-sooner rewards, rather than waiting for a larger reward (Marco et al., 2009). The delay aversion theory posits that the function of the smaller-sooner preference is to avoid delay, and that the core symptoms of ADHD are expressed (in essence) as a time-passing mechanism when delay cannot be escaped or avoided: such as in classroom situations. These theories were tested 'head to head' in a sample of children with ADHD and it was found that both were true to different extents, thus a dual pathway model of ADHD has been proposed (Sonuga-Barke, 2003).

Children with ADHD have symptoms that persist throughout adolescence and into adulthood in between 30% and 70% of cases (Caye et al., 2016). Individuals who have ADHD are more likely to have cognitive impairments (Kuntsi et al., 2014), socio-emotional difficulties (Wehmeier et al., 2010), problems regulating their behaviour (Barkley, 1997) and high levels of co-occurring disorders and mental health difficulties including emotional disorders such as depression and anxiety (Reale et al., 2017). Children with ADHD are also more likely than their peers to have low educational attainment, substance use, vehicle accidents, involvement in crime, antisocial behaviour and experience socioeconomic disadvantage (Able et al., 2007; Shaw et al., 2012; Tarver et al., 2014; Faraone et al., 2015).

Attention deficit/hyperactivity disorder (ADHD) has a substantive impact on education: high levels of ADHD symptoms in early childhood independently predict poor UK General Certificate of Secondary Education (GCSE) results (Washbrook et al., 2013). Poor outcomes attributable to ADHD incur huge cost to society, including costs to the National Health Service (NHS), education system, judicial system, social services and economic loss both for parents of children with ADHD and the children themselves as they enter the workforce (Telford et al., 2013; Le et al.,

2014). Based on 2010 data, the average annual cost of treating a child with ADHD was estimated at £5493 across health, education and social services. Of this, the largest cost (57%) was to mainstream education. This equates to an annual cost in the UK of £670 million (Telford et al., 2013).

School-related difficulties

As the vast majority of children in the UK are in mainstream school settings, challenging behaviour arising from the difficulties associated with ADHD can cause problems in the classroom, for the child, the teacher and for other children (Abikoff et al., 2002; Greene et al., 2002). The classroom context, as well as teachers' attitudes and behaviour towards children with ADHD, impact on children's outcomes (Sherman et al., 2008; Gwernan-Jones et al., 2015a). The nature of the school setting in the UK, where children are often taught by one teacher, in large seated groups, is clearly at odds with the challenges experienced by children with ADHD in the domains of social and peer interactions, regulation of impulsive behaviour and verbal expression, and difficulty keeping on task and focussing attention. Unsurprisingly, tensions between parents and school are common (Harborne et al., 2004; Gwernan-Jones et al., 2015b), and there is a need both for schools to be better able to support children with ADHD and children to be better able to cope with school. In the mainstream setting, this would reduce the need and cost for special educational provision in addition to having benefits for the child, and potentially their teachers, peers and parents.

Treatment for children and young people with ADHD

Attention deficit/hyperactivity disorder (ADHD) is categorised under the social and emotional mental health category of special educational needs (Department for Education and Department of Health and Social Care, 2015). The 2018 National Institute for Health and Care Excellence (NICE) guideline for ADHD diagnosis and management advises that when consent is given the clinician should contact the school to discuss the impact of the symptoms and 'reasonable adjustments and environmental modifications' (1.4.12), and share the child's treatment plan with the school. NICE also recommends that multi-agency groups 'start and coordinate local training initiatives, including the provision of training and information for teachers about the characteristics of ADHD and its basic behavioural management' (NICE, 2018, 1.1.3). Schools are therefore expected to put in place environmental modifications for the child as well as complying with treatment plans that may or may not include medication. As such, up to date knowledge of the evidence base for interventions for children with ADHD in the school setting is needed.

Treatments for ADHD can be broadly categorised into pharmacological and non-pharmacological. Pharmacological treatments have small to medium effects on academic productivity (number of tasks completed), but evidence for long-term improvement in academic outcomes and improvement in accuracy (number of correct answers) is lacking (Kortekaas-Rijlaarsdam et al., 2018).

Non-pharmacological treatments have been implemented and researched in school, home and clinical settings (Sonuga-Barke et al., 2013; Bikic et al., 2017; Catala-Lopez et al., 2017). It could be argued that non-pharmacological treatments for ADHD delivered in any setting may have impacts on outcomes relevant to school. The assumption cannot, however, be made that effects of an intervention will transfer across settings, i.e. an intervention that is effective in the home setting may not be effective in the school setting (Abikoff, 2009). Indeed, Purdie et al. (2002) reported that school-based interventions had larger effects on behavioural outcomes than nonschool based and parent training interventions (but smaller than pharmacological or multimodal interventions), and the largest effect on 'general cognitive' outcomes. Given that ADHD is associated with poor academic attainment, school-based interventions that focus on academic outcomes are crucial. Furthermore, behaviour management interventions typically do not produce effects that generalise across settings (Evans et al., 2018), and as such interventions for ADHD that aim to impact on outcomes that occur in the school setting ought to be implemented in this setting. The current study will therefore focus on interventions delivered in the school setting.

A number of reviews have assessed the effectiveness of non-pharmacological interventions for ADHD. They tend to indicate that non-pharmacological interventions for ADHD have beneficial effects on core ADHD symptoms and other outcomes (Pelham & Fabiano, 2008; Fabiano et al., 2009, 2015; Zwi et al., 2011; Sonuga-Barke et al., 2013; Daley et al., 2014; Bikic et al., 2017). Sonuga-Barke et al. (2013) reported statistically significant treatment effects for core ADHD symptoms assessed by the individual most proximal to the therapeutic setting—typically un-blinded parent ratings (Sonuga-Barke et al., 2013). Given the wide-ranging negative impacts of ADHD, Daley and colleagues examined a broader range of child outcomes for 'behavioural' interventions and reported statistically significant effects of interventions for improving conduct problems, social skills and academic performance (Daley et al., 2014). A meta-analysis of organisational skills training for ADHD reported modest improvements on inattentive symptoms and academic performance (Bikic et al., 2017).

School-based non-pharmacological interventions

DuPaul et al. (2012) explored the efficacy of 'academic', 'contingency management' and 'cognitive behavioural' interventions in school settings on child symptoms and academic outcomes. Beneficial effects were reported for both symptoms and academic outcomes for studies with within-subject and single-subject designs, but not for the between-subject controlled trials, which were severely limited by the small number of included studies (n = 3). Effectiveness on academic outcomes was limited to interventions conducted in public school settings rather than summer treatment programmes or private school settings (DuPaul et al., 2012). An earlier review reports short-term effectiveness of a range of school-based treatments for ADHD on decreasing disruptive and increasing on-task behaviour, and improving academic performance (Miranda et al., 2006).

There have been many randomised controlled trials (RCTs) of non-pharmacological interventions for ADHD in school settings, but there is no clear review

evidence that supports use of a particular package of treatment for specific target outcomes (Richardson et al., 2015). The pragmatic challenges of conducting randomised controlled trials (RCTs) of non-pharmacological treatments to the standards of pharmacological trials often confer methodological limitations on studies, that translate into results being tentative or studies being considered at risk of bias. There remains optimism that effective interventions can and are being developed, as there is broad evidence that non-pharmacological treatments for ADHD are efficacious and importantly may have broader benefits than medication (Pfiffner, 2014). There is, however, clear evidence from existing systematic reviews and meta-analyses that psychosocial and behavioural treatments for ADHD in the school setting can be effective (Miranda et al., 2006); the challenge is in identifying which intervention components lead to sustained improvement in the target outcomes.

The current study

The current study updates the evidence base on the effectiveness of non-pharmacological treatments for ADHD in the school setting and develops a deeper understanding of the components of effective interventions. We build on a systematic review conducted on this topic that reported statistically significant evidence of beneficial effects for symptoms of inattention, hyperactivity/impulsivity, externalising problems, perceptions of school adjustment and standardised academic achievement (Richardson et al., 2015). This review will also include additional studies conducted between 2013 and 2018 and focus efforts on understanding the types of interventions and components of them that are shown to be effective.

A systematic review was undertaken in order to identify and assess RCTs of non-pharmacological interventions for ADHD conducted in the school setting for a broad range of child outcomes. Multiple methods of synthesis were used to appropriately address the different research questions and therefore elucidate the effectiveness of different types of school-based interventions, consider which type of intervention might be more effective and also begin to consider the components (or combination of components) of interventions that lead to beneficial outcomes for children and young people with ADHD.

Meta-analyses were used to consider the effects of different types of interventions for particular outcomes and raters. Meta-regression was used where applicable to consider how the type of intervention moderates effectiveness. In order to further investigate how different combinations of intervention components of school-based non-pharmacological interventions lead to different outcomes, we undertook qualitative comparative analysis (QCA). We focused on academic outcomes in the QCA reported here as they were frequently reported across included studies and are considered important by children with ADHD, teachers, parents and schools (Loe & Feldman, 2007).

The research questions are:

1 What is the effectiveness of school-based interventions for students with attention-deficit/hyperactivity disorder (ADHD)?

- 2 Are some types of school-based interventions for students with ADHD more effective?
- 3 What components of the interventions reviewed are effective for academic outcomes?

Systematic review methods

The methods used to identify and select evidence followed the methodological approach recommended by the University of York's Centre for Reviews and Dissemination (2009). This work is an extension of a previously published systematic review (Richardson et al., 2015) for which a protocol was registered on the International Prospective Register of Systematic Reviews (PROSPERO) (CRD42011001716). The systematic review is reported according to the PRISMA (Preferred Reporting Items for Systematic Reviews and Meta-Analyses) guidelines (Moher et al., 2009).

Inclusion criteria

The following inclusion and exclusion criteria were used to determine eligibility of articles and inform the search for literature.

Population. All participants needed to have a diagnosis of ADHD and/or be shown to be experiencing ADHD difficulties at a diagnosable level according to established cut-offs of an existing ADHD scale (e.g. above the 90th percentile on the Inattention or Hyperactivity-Impulsivity factor of the ADHD Rating Scale-IV School Version (DuPaul et al., 1998)). Participants needed to be aged between 4 and 18 years, attending a preschool or school (including kindergarten; infant/elementary; middle/primary; high/secondary; further education). Participants described as having intellectual difficulties (i.e. IQ < 70) or brain damage were excluded.

Interventions. Non-pharmacological interventions are delivered primarily in an educational setting (e.g. general education, special education). Included interventions had to target ADHD symptoms or difficulties that challenge children and young people with ADHD in school settings (e.g. social interaction and study skills). All other intervention settings were excluded (including laboratory classrooms and summer treatment programmes).

Outcomes. A minimum of one child-focused outcome was required for inclusion. Such outcomes include ADHD symptoms (e.g. inattention, hyperactivity–impulsivity or a combination of both), academic outcomes (e.g. test scores or productivity) and classroom behaviour (e.g. off task behaviour).

Methods. Randomised controlled trials where participants were randomly allocated to either a treatment group or a comparator/control group receiving treatment as usual (including usual education) or no treatment.

Location, language, date and study type. No restrictions on location of study. Only English language studies were included and only studies published from 1980 onwards given the significant changes to the diagnosis of ADHD that year (American Psychiatric Association, 1980). Unpublished literature, including dissertations and theses, were included to avoid publication bias, where positive findings are more likely to be published. This is considered good practice in systematic reviews (Hopewell et al., 2007).

Search strategy

The database search strategy consisted of three elements: (1) terms related to ADHD, (2) terms related to school, (3) terms related to interventions. Search strategies used a mixture of subject headings (controlled vocabulary) and free text terms. Twenty electronic databases were searched, including several that index grey literature: MED-LINE, Embase, PsycINFO, Health Management Information Consortium, Social Policy and Practice (via OvidSP); ASSIA, ProQuest Dissertations & Theses, Australian Education Index (via ProQuest); ERIC, Education Research Complete, British Education Index (via EBSCOhost); and Social Sciences Citation Index, Conference Proceedings Citation Index; Conference Proceedings Citation Index-Social Science & Humanities (via ISI Web of Science); The Cochrane Library [Cochrane Database of Systematic Reviews (CDSR), Database of Abstracts of Reviews of Effects (DARE), Cochrane Central Register of Controlled Trials (CEN-TRAL), Cochrane Methodology Register (CMR), Health Technology Assessment (HTA), NHS Economic Evaluation Database (NHS EED)]; and The Campbell Library. Searches were initially undertaken in May 2012 and then updated in February 2013, November 2014 and January 2018. An example search strategy used for the PsycINFO/OvidSp database is shown in Appendix 1. Forward citation chasing of included papers and backward citation chasing of included papers' and relevant systematic reviews' reference lists was completed to identify additional relevant work. EndNote × 8 reference management software was used to organise the search results and title and abstract screening.

Study selection

Relevant studies were identified in two stages based on the inclusion criteria given above. First, two reviewers conducted title/abstract screening independently for each record and disagreements were resolved through discussion with referral to a third reviewer if necessary. Full texts of records that could not be excluded on the basis of their titles and abstracts were then obtained wherever possible. Full texts were screened independently by two reviewers for final inclusion and exclusion. Disagreements were resolved through discussion with referral to a third reviewer if necessary.

Data extraction

A data extraction form was developed and piloted. Data on the study design, participants, interventions, outcome measures, findings and risk of bias for each included

article were extracted into Microsoft Office Excel 2010 by one reviewer and checked by another reviewer. Authors were contacted to obtain missing data necessary for meta-analysis.

Quality appraisal

The quality and risk of bias of included studies were assessed using criteria adapted from the Cochrane risk of bias tool (Higgins et al., 2011). The 11 criteria assessed selection bias (randomisation and allocation concealment); detection bias (blinding of outcome assessors); attrition bias (intention to treat analysis (ITT), response rate and reporting of attrition); use and length of follow-up(s); reporting of outcomes (missing data explained and full reporting of outcomes assessed) and whether there was a manual for the intervention. Items were assigned a response of 'yes', 'no', 'not reported' or not applicable ('n/a') as appropriate for each paper. A trial was defined as meeting the ITT criteria when all participants remained in the intervention groups to which they were randomised or where data for all randomised participants were included in the analysis. Quality appraisal was conducted alongside data extraction and was used as a means to raise awareness of a range of relevant factors for each paper, rather than as a basis for exclusion.

Categorisation of interventions and outcomes

In order to facilitate reporting of meta-analyses, i.e. the pooling of comparable outcomes across studies, we categorised interventions and outcome measures for each included study. We considered it inappropriate to pool different interventions, outcomes and raters into one overall effect size for school-based interventions; this would invite clinical heterogeneity (Fletcher, 2007). So we reported meta-analyses when these study features were comparable and heterogeneity would therefore be more likely to be methodological. We developed eight intervention categories based on the primary focus of the intervention and included a combined category for interventions that combined more than one main part (e.g. social skills, study skills and rewards). The intervention categories were: combined interventions, cognitive training, daily report card, neurofeedback, relaxation, self-monitoring, study and organisational skills training, task modifications.

We developed eight outcome categories based on categories used in previous systematic reviews (e.g. Purdie et al., 2002; Sonuga-Barke et al., 2013). The eight categories featured symptoms (ADHD combined, hyperactivity/impulsivity and inattention), school outcomes (academic and classroom behaviour) and associated ADHD difficulties (social, personal/emotional and conduct). Outcomes in included studies were often completed by different raters. Because of their different perspectives and potential biases (Wolraich et al., 2004), meta-analyses were reported for these different raters (child participants, their teachers, their parents, independent observer) as well as intervention and outcome category. Measures completed by child participants included both self-report measures of behaviour, e.g. the Aggression and Conduct Problems Scale (Molina et al., 2008); child completed attainment measures based on the school curriculum, for instance mathematics worksheets (Iseman &

Naglieri, 2011); and child completed attainment measures based on standardised tests, for example the Woodcock–Johnson III Tests of Achievement (Fabiano et al., 2010).

Synthesis methods

Meta-analysis methods

The principal summary measures used to compare included studies were differences in means. Differences between intervention and control groups on post-test means were analysed. Hedges effect size (g), the standardised mean difference, was reported for each outcome measure category and rater dyad used in the study (Hedges & Olkin, 1995). The effect sizes and 95% confidence intervals were calculated using the mean, standard deviation and the sample size for the intervention and control groups or, if any were not reported or available from the study authors, statistics that could be used to derive these (e.g. t statistic). When two or more measures that assessed the same outcome category were reported in a study, the effects were combined into one composite effect for that outcome; we calculated the standard error for this effect using the correlation between the measures, obtained from the paper itself or other research (Borenstein et al., 2009). In studies with more than one intervention group, categorised as the same intervention type, we pooled the data prior to any meta-analysis so as not to double- or triple-count the control group in the analysis (Borenstein et al., 2009). In all cases, a positive effect size indicates the intervention and improves the outcome.

Random effects meta-analysis models were fitted to pool effect sizes across the studies where multiple studies had calculable effect sizes for the same intervention—outcome—rater category triad. For instance, only one study reported findings for a task modification intervention, for an academic outcome rated by the child participant. Therefore the effect size for the study is reported and no meta-analysis was possible. For cognitive training intervention effects on inattention outcomes measured by teachers, three studies provided measures, so a random effects meta-analysis was conducted. For each pooled effect size estimate from random effects meta-analysis, we calculated 95% confidence intervals. The I^2 statistic was used to quantify heterogeneity. The calculation of effect sizes, meta-analyses and meta-regression used the metafor package in the software environment R 3.2.3. Hattie's (2009) guidelines were used to interpret effect sizes. Classifications for what are considered to be 'small', 'medium' and 'large' effect sizes are g = 0.2, g = 0.4 and g = 0.6, respectively.

We planned to assess publication bias by examining funnel plots for asymmetry. However, we were unable to assess funnel plots properly or other regression-based assessments to assess publication bias owing to insufficient numbers of included studies and the substantial heterogeneity identified across them (Sterne et al., 2011).

Meta-regression methods

Tests of interaction were performed using meta-regression to examine research question two—whether there was evidence that the pooled intervention effects differed

across intervention categories. We report Q_M , the statistic for an omnibus test of parameters that the effect sizes of the different intervention categories are equal, and its p value, where the same outcome category and rater is reported by at least eight studies, as well as I^2 , the proportion of residual between-study variation attributable to heterogeneity.

Qualitative comparative analysis methods

Qualitative comparative analysis (QCA) is a method that takes a 'case' rather than 'variable' approach to analysis. Here a case is an intervention that has been evaluated as part of an included study in the current systematic review. QCA has been developed by Charles Ragin and others (Ragin, 1987) and has been used frequently in social science research, more so in primary research in political science and sociology than in systematic reviews (Schneider & Wagemann, 2012). It can identify complex (non-linear and non-additive) causal patterns and is appropriate in situations where there are limited cases and a large number of factors that may explain differences in findings. It is therefore particularly appropriate for systematic reviews of complex interventions where there is heterogeneity that might be explained by a number of intervention or contextual features.

QCA uses set relations and formal Boolean logic to find commonalities between different cases with the same outcome (Rihoux & Ragin, 2008). In the current QCA the outcome is related to effectiveness of a case (or intervention) for academic outcomes. It is through the use of set theoretic principles that QCA seeks to transcend the qualitative/quantitative divide (Thomas et al., 2014). QCA considers the necessity and sufficiency of conditions for an outcome, with 'condition' in this case denoting a particular intervention component or contextual factor. A necessary condition is one that must be present to trigger an outcome, but may still not trigger an outcome in isolation. A sufficient condition triggers the occurrence of an outcome, although other pathways to triggering the outcome may also exist.

The focus of investigation is not the individual study or intervention trialled, but the different configurations of intervention or contextual conditions that together are responsible for interventions leading (or not) to the effective academic outcomes. The method also allows for equifinality (Kahwati et al., 2016), meaning that QCA allows for multiple pathways to causality. Because QCA is focused on whether the presence or absence of conditions are important to trigger an outcome, a crisp-set QCA analysis sees conditions coded as 1 for present and 0 for absent for each case (Thomas et al., 2014). In fuzzy-set QCA, as will be used here, greater flexibility in categorisation is possible. Here a value of 1 indicates full membership of a condition or set, and 0 indicates full non-membership. Values between 0.5 and 1 are used to denote partial membership of a condition or set, and values between 0 and 0.5 used for non-membership (Lee, 2014).

Given the research question 'What aspects of the interventions reviewed are effective for academic outcomes?', this QCA considers features of the interventions (or conditions) tested in the RCTs (or cases) included in the systematic review that together may predict the outcome of interest—here effectiveness for academic outcomes. QCA sits within causal chain analysis as a method and therefore a

hypothesised causal chain between intervention and outcome should be considered ahead of analysis. Reviewers began by drawing a logic model that theorised the types of condition that might together impact academic outcomes for children with ADHD (see Figure 1). The logic model shows the links between underlying causes of ADHD and core symptoms and the associated manifestation of ADHD in the classroom context that is hypothesised to lead to poor academic outcomes for these children. Conditions of interventions that are likely to impact on academic outcomes include (A) those that may ameliorate school-based difficulties for the children with ADHD, (B) the needs of children with ADHD and (C) the need for regular education setting and structure.

Identifying specific conditions that might impact on academic outcomes according to the logic model involved consulting a previous qualitative systematic review of ADHD interventions in school settings (Moore et al., 2016), an overarching synthesis of school-based interventions for ADHD (Moore et al., 2015) and other features of studies included in this systematic review that previous research predicts would impact academic outcomes. Although this initially suggested over 50 conditions [when 4–6 final conditions are advised (Berg-Schlosser & De Meur, 2005)], these were reduced according to the theorised importance of the condition in predicting academic outcomes, the availability of data in the included studies and the spread of presence and absence of the condition in the included studies (Rihoux, 2006). The conditions taken forward are indicated in the logic model.

In the QCA analysis we followed the steps outlined by Thomas et al. (2014) in their worked example of a QCA in a systematic review of interventions for public health and health promotion. Six stages of analysis are outlined:

- 1 Building the data table
- 2 Constructing a 'truth table'
- 3 Checking the truth table
- 4 Boolean minimisation,
- 5 Consideration of the 'logical remainders' cases
- 6 Interpretation.

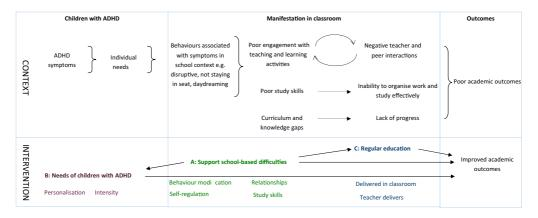


Figure 1. Logic model to theorise the conditions that may impact academic outcomes for children with ADHD

We examined pathways both to effectiveness and to least effectiveness for the QCA model (Thomas et al., 2014). Here we briefly outline the analytic steps. The truth table gives all the possible configurations of the conditions tested. Each configuration will have a number of cases (interventions tested) that are members. The truth table also gives the consistency—a metric that shows the extent the configuration is necessary to conclude effective academic outcomes for that configuration. We set the cutoff level as 0.8 after Ragin (2009).

A truth table should be checked for a good spread of studies across different configurations. Contradictory configurations are sets of cases in which identical configurations of conditions lead to both effective and ineffective outcomes. These need to be resolved before the QCA can proceed. Boolean minimisation gives solution sets that identify pathway/s to effectiveness. Ragin (2008) suggests that an intermediate solution, one that incorporates logical remainders and theoretical predictions for the direction of effect for each condition, is preferable. Logical remainders are those configurations without any cases, meaning no included intervention represents the configuration of those conditions. All analysis was performed in R software, using the software package *QCA*.

Once a simplified solution has been identified, the final stage of the analysis involves interpretation. The solution is explained with reference to the studies informing the configurations, the research question 'What aspects of the interventions reviewed are effective for academic outcomes?' and the logic model that guided the QCA.

Systematic review findings

Our searches identified 21,532 records for title and abstract screening after the removal of duplicates. A total of 20,845 of these records were excluded after title and abstract screening determined that they did not meet the inclusion criteria. The full text of the remaining 687 records was retrieved for closer examination. A further 657 articles were excluded at this stage. Clearly many studies did not meet the relatively strict inclusion criteria used in this systematic review. This meant that although studies well known in the field were located by the comprehensive searches employed, they were excluded at the full text screening stage for reasons such as using an active comparator rather than a no treatment control group (e.g. DuPaul et al., 2006; Jitendra et al., 2007), the sample not all being diagnosed with ADHD or experiencing symptoms at a diagnosable level at baseline (e.g. Rabiner et al., 2010; Owens et al., 2012); and not all participants being randomised to intervention and control groups (e.g. Murray et al., 2008). Thirty articles (28 studies) were included in the systematic review. The flow of studies through the selection process (and the reasons for exclusion at full text) is shown in Figure 2.

Description of included studies

The study details of included studies can be seen in Table 1. Studies were conducted from 1980 to 2017 and the majority took place in the USA (n = 25/28). A total of 1807 participants were included, with a mean of 65 participants per study. Most

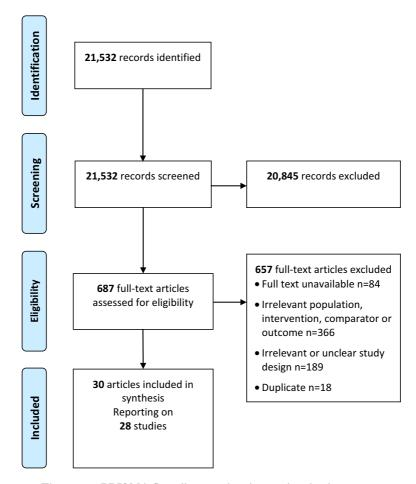


Figure 2. PRISMA flow diagram showing study selection process

(n = 26) articles were from peer reviewed journals, two were dissertations and one was a report from the Appalachia Education Laboratory. Five studies included more than one includable treatment group, all studies included one control group only. The most frequently used type of control group was treatment as usual (n = 10), although many studies employed waitlist controls that would have functioned as treatment as usual at the time of the comparison (n = 7). The majority of studies focused on elementary or primary school level participants (n = 17), with just one trial including only secondary or high school level participants.

Where reported, a mean of 25% of participants were female, which is a little higher than previous prevalence estimates (Hire et al., 2018). Only six studies excluded participants taking medication. More typically around a third of participants were taking medication (mean 31% where reported). Thirteen studies did not report the subtypes of ADHD represented by their sample. Where this was reported, or where measures used at baseline indicated particular ADHD difficulties, there tended to be fewer participants with combined subtype than one would expect from prevalence studies (Reale et al., 2017). More than half the participants in four studies had inattentive

Table 1. Description of included studies

Study details	Country	Publication status	Relevant treatment groups (n)	Type of control	Sample size	School level	Percentage of female participants	Percentage on medication for ADHD	ADHD subtype
Bloomquist	USA	Journal article	1	WLC	24	Elementary/primary	31%	%0	NR
et ut. (1991) Cassar and Tang (2010)	Canada	Journal article	1	TAU	9	Elementary/primary	20%	NR	NR
Chacona (2008)	USA	Thesis Thesis		TAU	09	Elementary/primary	30%	N N N	100% inattentive NR
Denkowski and Denkowski	USA	Journal article	·	PLCB	45	Elementary/primary	Z Z	N N	100% hyperactive
Denkowski	USA	Journal article	1	PLCB	48	Middle school	%0	%0	100% hyperactive
Egeland <i>et al.</i> (2013)	Norway	Norway Journal article	1	TAU	75	Elementary/primary	27%	%69	100% combined
Evans et al. (2011)	USA	Journal article	1	CC	49	Middle school	29%	31%	NR
Evans et al. (2014)	USA	Journal article	П	CC	36	Secondary/High School	17%	%05	81%inattentive, 19% combined
Evans et al. (2016)	USA	Journal article	2	CC	326	Middle School	78%	47%	51% inattentive, 49% combined
Fabiano et al. (2010)	USA	Journal article	1	TAU	63	Elementary/primary	14%	52%	87% combined, 11% inattentive, 2% hyperactive/
Seman and Naglieri	USA	Journal article	1	TAU	29	Combination of school levels	28%	%99	NR
(2011) Jurbergs et al. (2010)	USA	Journal article	3	TAU	99	Elementary/primary	26%(of 43)	23%(of 43)	NR

Table 1. (Continued)

				ומו	Table 1.	(Confinited)			
		Publication	Relevant	Type of	Sample		Percentage of female	Percentage on medication	
Study details	Country	status	groups (n)		size	School level	participants	for ADHD	ADHD subtype
Khilnani	USA	Journal article	1	WLC	30	Combination of	20%	NR	NR
Langberg	USA	Journal article	1	WLC	37	School tevels Elementary/primary	16%	43%	NR
Langberg	USA	Journal article	1	WLC	47	Middle School	23%	%99	NR
Langberg	USA	Journal article	7	WLC	280	Middle School	26%	54%	62% inattentive,
Looyeh et al.	Iran	Journal article	П	WLC	14	Elementary/primary	100%	%0	NR
(2012) McGraw	USA	Report	1	TAU	53	Middle School	30%	N. R.	NR
Molina et al.	USA	Journal article	1	CC	23	Middle School	25%	30%	50% combined,
Omizo (10802)	USA	Journal article	1	PLCB	99	Middle School	%0	%0	100% hyperactive
(1980a) Omizo (1980b)	USA	Journal article	1	PLCB	52	Elementary/primary	%0	%0	100% hyperactive
Omizo and Michael (1982)	USA	Journal article	-	PLCB	32	Elementary/primary	%0	X X	100% hyperactive
Pfiffner et al. (2016)	USA	Journal article		TAU	135	Elementary/primary	24%	%8	58% combined, 39% inattentive, 3% hyperactive/
Rivera and Omizo (1980)	USA	Journal article	п	PLCB	36	Elementary/primary	%0	%0	impulsive 100% hyperactive

Table 1. (Continued)

				דמר	7) 710	radic 1: (Committed)			
Study details Country	Country	Publication status	Relevant treatment Type of Sample groups (n) control size	Type of control	Sample size	School level	Percentage of female participants	Percentage Percentage of female on medication participants for ADHD	ADHD subtype
Seeley et al. (2009)	USA	Journal article	1	TAU	42	42 Elementary/primary	%L	10%	52% combined, 24% inattentive, 24% hyperactive/ impulsive
Steiner et al. (2011)	USA	Journal article	2	WLC	41	Elementary/primary	48%	%09	NR
Steiner et al. (2014a)	USA	Journal article	7	CC	104	Elementary/primary	33%	49%	NR

Note: TAU = treatment as usual; WLC = waitlist control PLCB = Placebo; CC = Community control; NR = not reported.

subtypes. Although hyperactive/impulsive is the least common subtype, six studies included only participants who scored above a cut-off on an established measure of hyperactivity.

Interventions. Thirty-five interventions were assessed across the 28 included studies. See Table 2 for details of these interventions. Eight categories were used to organise the interventions as described in the methods section. The most frequently observed intervention categories were combined interventions (interventions with multiple different main components) (n = 8), neurofeedback interventions (n = 8) and study and organisational skills training (n = 6). Study and organisational skills often madeup part of combined interventions (n = 5). Thirteen interventions involved some element of delivery or practice at home. The majority of interventions did not fully describe the setting within school (n = 20). Most interventions took place during school hours (n = 25) and children were the only recipients (n = 27). There were a mix of intervention formats, with 18 interventions delivered to individuals, 11 interventions delivered to groups and the remaining six being a mix of the two formats. Teachers were involved in the delivery of 11 interventions, school mental health practitioners were involved in the delivery of 10 interventions. Those who delivered interventions were often reported as having received training (n = 20). The mean hours of treatment was 20.2 hours, although this ranged from less than an hour to over 120 hours. Fidelity was assessed for 20 of the 35 interventions.

Outcomes. There were 265 individual outcomes across the 28 studies for which effect sizes could be calculated. Eight categories were used to organise the outcomes as described in the methods section. Academic outcomes were most frequently observed, featuring in 17 studies. Raters for academic outcomes were either children, teachers or parents. Inattentive symptoms and hyperactivity/impulsivity symptoms were outcomes for 15 and 14 studies respectively, more than ADHD combined type symptoms (n = 8). For each of these symptom outcome categories, teachers were more likely to be raters than parents or children. Classroom behaviour was the only outcome where independent observers were the most frequently observed rather, appearing in six of the eight studies with this outcome type. Personal/emotional outcomes were observed in 11 studies, conduct problem outcomes in nine studies and social outcomes in seven studies. Teachers and parents typically rated conduct and social outcomes, but there was a mix of all four raters for personal/emotional outcomes.

Quality appraisal. Table 3 reports the quality and risk of bias for the included studies. All but one of the studies was free of any sign of selective reporting, only five studies failed to explain missing data when this was applicable and the majority of studies had a response rate of over 85% (n=24). Half of the studies either used intention-to-treat analysis or there was no change to participant numbers analysed compared with allocation. While 10 studies specified their method of randomisation, only two studies reported in detail that indicated adequate concealment of allocations prior to assignment. Nine studies included a follow-up assessment, but only five of these had follow-ups of 6 months or more (one of these was reported in an additional article

226

Table 2. Intervention details of included studies

:	Intervention	Intervention	Involves	School	During school	Who receives the inter-	Group or				Fidelity
Study details	category	name	homer	setting	hours	vention?	ındıvıdual	delivers? tra	trained? t	treatment a	assessed:
Bloomquist et al. (1991)	Self-monitoring	Multicom- ponent CBT	Yes	Classroom	Yes	Children	Group	SMHP, teacher, student	Yes	20	Yes
Cassar and Jang (2010)	Task Modification	Game-based instructional intervention	ő	NR	Yes	Children	Group	Student	NR R	12	°Z
Chacona (2008)	Task Modification	World Music Drumming Curriculum	°Z	Other school room	Yes	Children	Group	Teacher	Z Z		°Z
Cloward (2003) Denkowski et al. (1983)	Self-monitoring Neurofeedback	Self-Monitoring EMG Assisted Relaxation	°Z °Z	Classroom NR	Yes Yes	Children Children	Group Individual	Teacher SMHP	Yes NR	NR 2.5	° ° °
Denkowski and Denkowski (1984) I	Neurofeedback	Training EMG Biofeedback Training	°Z	NR	Yes	Children	Individual	Student	NR	3.3	$^{ m N}_{ m o}$
Denkowski and Denkowski (1984)2	Relaxation	Progressive Relaxation	oN N	NR	Yes	Children	Group	Student	NR R	3.3	°Z
Egeland et al. (2013)	Cognitive Training	Cogmed's RoboMemo	°Z	NR	Yes	Children	Individual	Teacher	N. N.	18.75	°N
Evans et al. (2011)	Combined	program Challenging Horizons After- School Programme	Yes	NR	°Ž	Children	Both	Student	Yes	98	Yes
Evans et al. (2014)	Combined	Challenging Horizons Programme—Coaching	Yes	Other school room	Yes	Children	Both	SMHP, other practitioner	Yes	39.87	Yes
Evans et al.	Combined	Challenging Horizons After- School Programme	Š	NR	°Z	Children	Both	Student	Yes	121.05	Yes
(2016)1 Evans et al. (2016)2	Study Skills	Challenging Horizons Programme–Mentoring	Š	NR	%	Children	Individual	Teacher	Yes	5.46	Yes
Fabiano et al. (2010)	Daily Report Card	Daily Report Card	Yes	Classroom	Yes	Children	Individual	Teacher	Yes	NR	Yes
Iseman and Naglieri (2011)	Study Skills	Cognitive Strategy Instruction	%	Classroom	Yes	Children	Group	Teacher	Yes	1.66	Yes

Table 2. (Continued)

Study details	Intervention	Intervention	Involves home?	School	During school hours?	Who receives the inter- vention?	Group or individual	Who delivers?	Were they trained?	Total hours of treatment	Fidelity assessed?
Jurbergs et al.	Daily Report	DRC with parent	Yes	Classroom	Yes	Children	Individual	Teacher	Yes	NR	Yes
(2010)1 Jurbergs et al.	Card Daily Report	consequences DRC without	No	Classroom	Yes	Children	Individual	Teacher	Yes	NR	Yes
(2010)2 Jurbergs et al. (2010)3	Card Daily Report Card	parent consequences DRC with teacher consequences	Yes	Classroom	Yes	Children	Individual	Teacher	Yes	NR	Yes
Khilnani et al. (2003)	Relaxation	Massage Therapy	oN	Other school	Yes	Children	Individual	Other	Z Z	2.66	Š
Langberg et al. (2008)	Study Skills	Organisation and homework managementinterventions	Yes	NR	No	Children, parents	Both	Student	Yes	20	Yes
Langberg et al. (2012)	Study Skills	Homework, Organisation, and Planning Skills (HOPS)	Yes	NR	Yes	Children, parents	Individual	SMHP	Yes	5.18	Yes
Langberg et al. (2018)1	Study Skills	Homework, Organisation, and Planning Skills (HOPS)	Yes	NR	NA NA	Children, parents Individual	Individual	SMHP	N. N.	5.33	Yes
Langberg et al. (2018)2	Study Skills	Completing Homework by Improving Efficiency and Focus (CHIEF)	Yes	NR	N. N.	Children, parents	Individual	SMHP	ž	6.53	Yes
Looyeh et al. (2012) McGraw et al. (2004)	Combined	Narrative Therapy Dance Dance Revolution	s z	NR NR	oN N	Children	Group	SmHP	ž ž	12 NR	s z
Molina et al. (2008)	Combined	Challenging Horizons Programme	Yes	NR	No No	Children	Both	Student	Yes	40	g og
Omizo (1980a)	Neurofeedback	Biofeedback-induced Relaxation Training	o _N	Other school room	NR	Children	Individual	SMHP	N.	0.85	oN
Omizo (1980b)	Neurofeedback	Biofeedback-induced Relaxation Training	No.	Other school room	Yes	Children	Individual	NR	N.	NR	°Z
Omizo and Michael (1982)	Neurofeedback	Biofeedback-induced Relaxation Training	S _o	Other school room	Yes	Children	Individual	SMHP	NR R	1.66	oN
Pfiffner et al. (2016)	Combined	Collaborative Life Skills	Yes	NR	°Z	Children, teachers,	Both	SMHP	Yes	21	Yes
Rivera and Omizo (1980) Neurofeedback	Neurofeedback	Biofeedback-induced Relaxation Training	°Z	Other school room	Yes	parents Children	Individual	NR	Z X	0.4	Š

Table 2. (Continued)

Srudy derails	Intervention	Intervention name	Involves home?	School setting	During school hours?	Who receives the inter- vention?	Group or individual	Who delivers?	Were they trained?	Total hours of treatment	Fidelity assessed?
Seeley et al. (2009) Steiner et al. (2011)1 Steiner et al. (2011)2 Steiner et al. (2014a)1 Steiner et al. (2014a)2	Combined Neurofeedback Cognitive Training Neurofeedback Cognitive Training	First Step to Success Neurofeedback Standard Computer Format Neurofeedback Cognitive Training	$\begin{array}{ccc} A_{\rm c}^{\rm A} & A_{\rm c}^{\rm A} \\ N_{\rm c}^{\rm A} & N_{\rm c}^{\rm A} & A_{\rm c}^{\rm A} \end{array}$	Classroom NR NR NR NR	Yes Yes Yes	Children, parents Children Children Children	Group Group Group Individual Individual	Teacher, other practitioner Student Student Researcher Researcher	Yes Yes Yes Yes	NR 24 24 30 30	Yes Yes Yes Yes

Note: NR = not reported, SMHP = School Mental Health Practitioner.

S
<u>e</u> .
금
ĭ
Ŧ
S
ರ
O,
ਹ
\Box
ᄗ
₽.
Ŧ
0
7
sa
·=
29
6
0
a
~
1
:=
α
7
\sim
_
٠.
α
a)
Ž
귚

		radic 3.	Luanty appra	Luanty appliance of included studies	od stadies				
Study details	Randomisation Specified	Allocation Concealment	Intention to Treat	Blinding	Response	Follow Up	6 m Follow Up	Missing	Selective reporting
Bloomquist	z	z	z	¥	%0L>	¥	z	¥	¥
et al. (1991)	Z	7	>	7	+%058	7	7	47	>
Jang (2010)	ζ,	X 1	•	7		7	7	171	٦
Chacona (2008)	Y	Y	Y	Z	85%+	Z	Z	NA	Y
Cloward (2003)	Z	Z	Y	Z	85%+	Z	Z	NA	Z
Denkowski	Y	Z	Y	Z	85%+	Z	Z	NA	Y
et al. (1983)									
Denkowski and	Z	Z	Z	Y	85%+	Z	Z	Y	Y
Denkowski (1984)									
Egeland et al. (2013)	Y	Y	Z	Z	85%+	Y	Y	Y	Y
Evans et al. (2011)	Z	Z	Z	Z	NR	Z	Z	Z	Y
Evans et al. (2014)	Z	Z	Y	Z	70-84%	Z	Z	Y	Y
Evans et al. (2016)	Z	Z	Y	Z	85%+	Y	Y	Y	Y
Fabiano et al. (2010)	Z	Z	Z	Y	85%+	Z	Z	Y	Y
Iseman and	Z	Z	Z	Z	%0 <i>L</i> >	Y	Y	Z	Y
Naglieri (2011)									
Jurbergs et al. (2010)	Z	Z	Z	Z	85%+	Z	Z	NA	Y
Khilnani et al. (2003)	Z	Z	Y	Z	85%+	Z	Z	Z	X
Langberg et al. (2008)	Z	Z	X	Z	85%+	Y	Z	NA	X
Langberg et al. (2012)	Z	Z	Y	Z	85%+	Y	Z	Z	Y
Langberg et al. (2018)	Y	Z	Z	Z	85%+	Y	Y	Z	Y
Looyeh et al. (2012)	Z	Z	Y	Y	85%+	Y	Z	NA	Y
McGraw et al. (2004)	Y	Z	Z	Z	85%+	Z	Z	Y	Y
Molina et al. (2008)	Z	Z	Z	Z	85%+	Z	Z	Y	Y
Omizo (1980a)	Y	Z	Y	Z	85%+	Z	Z	NA	Y
Omizo (1980b)	Y	Z	Y	Z	85%+	Z	Z	NA	Y

			Table 3. (0	Continued)					
Study details	Randomisation Specified	Allocation Concealment	Intention to Treat	Blinding	Response	Follow Up	6 m Follow Up	Missing data	Selective
Omizo and Michael (1982)	Y	Z	Y	Z	85%+	Z	Z	NA	Y
Pfiffner et al. (2016)	Z	Z	Z	Z	85%+	Z	Z	Y	Y
Rivera and	Y	Z	Z	Z	85%+	Z	Z	ZA	⋋
Omizo (1980)									
Seeley et al. (2009)	Z	Z	Z	Z	85% +	Z	Z	NA	Y
Steiner et al. (2011)	Z	Z	Z	Z	85%+	Z	Z	Y	Y
Steiner et al. (2014a)	Y	Z	Y	Y	85%+	Y	Y	Y	Y

Note: Y = Yes, N = No, NA = Not applicable, NR = Not reported.

(Steiner 2014b)). Finally, five studies included measures where the assessor was blinded to treatment group. This was typically the case where independent observers measured classroom behaviour.

None of the studies were rated positively for all nine criteria. Egeland et al. (2013) was rated positively for all criteria except intention-to-treat analysis and blinding of outcome assessors. Four studies were rated positively for six out of nine criteria (Chacona, 2008; Looyeh et al., 2012; Steiner et al., 2014a; Evans et al., 2016). Evans et al. (2011) was only free from bias in relation to selective reporting and the study by Jurbergs and colleagues (Palcic et al., 2009; Jurbergs et al., 2010) was only free from bias on selective reporting and response rate. Overall the RCTs included were of low study quality according to criteria typically used in health research.

Meta-analysis

Although this section is named meta-analysis, we also give effect sizes (Hedge's g) and corresponding 95% confidence intervals when only one study provided data for an intervention—outcome—rater triad, to enable comparison across the available data. Table 4 shows how many studies contributed to effect sizes across the different interventions, outcomes and raters.

Effectiveness of combined interventions. Combined interventions were assessed in eight studies (McGraw et al., 2004; Molina et al., 2008; Seeley et al., 2009; Evans et al., 2011, 2014, 2016; Looyeh et al., 2012; Pfiffner et al., 2016) . Four of these interventions were versions of the Challenging Horizons Programme (Molina et al., 2008; Evans et al., 2011, 2014, 2016). Elements of combined interventions that were seen in more than one study included, study and organisational skills training, social skills training, behaviour modification techniques, parent training, self-monitoring and daily report card. A statistically significant large effect size indicated improvement for ADHD combined symptoms rated by both teachers and parents (g = 0.79, 95% confidence interval (CI) = 0.45–1.12, p < 0.001, number of studies (k) = 2; g = 0.97, 95% CI = 0.62–1.33, p < 0.001, k = 1). Beneficial effect sizes whose confidence intervals ranged from no effect to medium effect sizes were reported for teacher- and parent-rated academic outcomes (g = 0.30, 95% CI = 0.12–0.47, p = 0.001, k = 6; k = 0.37, 95% CI = 0.19–0.55, k = 0.001, k = 0.00

Two studies measured classroom behaviour; Seeley et al.'s (2009) First Step to Success programme used independent observers and reported a large beneficial effect with wide confidence intervals (g = 0.83, 95% CI = 0.20–1.47, p = 0.01), whereas the other study reported a negligible effect for teacher-rated classroom behaviour (g = 0.09, 95% CI = -0.49-0.67, p = 0.77). Mixed results were also seen for conduct outcomes across different raters. For child raters in Molina et al. (2008) evaluation of the Challenging Horizons Programme, a large effect size with wide confidence intervals was reported (g = 1.13, 95% CI = 0.18-2.08, p = 0.02). Beneficial effects ranging from no effect to large effects were reported for parent raters (g = 0.44, 95% CI = 0-0.87, p = 0.05, k = 4) with high heterogeneity ($I^2 = 68\%$) suggesting differences between the four studies. Effect sizes for teacher rating of conduct outcomes

	Table 4. Num	ber of studies	providing dat	Number of studies providing data for each intervention/outcome/rater	ntion/outcome/1	rater		
	Combined intervention	Neuro- feedback	Cognitive training	Study and organisational skills training	Self- monitoring	Daily report card	Relaxation	Task modifications
Academic outcome	C = 1 T = 6 D = 3	C = 2	C = 1	C = 1 T = 3 P = 4		C = 2 $T = 1$	C = 1	C = 1
Classroom behaviour		0 = 1	0 = 1		0 = 1	0 = 2		T = 1
Symptoms: Hyperactive/impulsive	T = 4 $P = 3$	C = 3 $T = 2$ $P = 2$	C = 2 T = 3 P = 3	T = 2 $P = 1$	T = 1		T = 1	T = 1
Symptoms: Inattention	T = 4 $P = 3$			T = 2 $P = 1$	T = 2		T = 1	T = 1
Symptoms: ADHD combined	T = 2 $P = 1$				T = 1	$T=2 \\ P=1$		
Conduct problems	C = 1 $T = 3$ $P = 4$			$T = 1 \\ P = 1$	T = 1	T = 1	T = 2	
Personal/emotional	C = 1 $T = 2$ $P = 3$	C = 3 P = 1 O = 2	P = 1	T = 1 $P = 1$	C = 1		$\begin{array}{c} O=2\\ T=1 \end{array}$	
Social			T = 1 $P = 1$		T = 1	T = 1	T = 1	

Note: C = child completed measure, T = teacher-completed, P = parent-completed, O = independent observation.

ranged from no effect to large effects (g = 0.3, 95% CI = -0.02–0.61, p = 0.07, k = 3).

Small beneficial effects were seen for inattention outcomes (teacher-reported g=0.33, 95% CI = -0.06-0.73, p=0.1, k=4; parent reported g=0.27, 95% CI = 0.01-0.54, p=0.05, k=4). While a medium sized beneficial effect was seen for teacher ratings of hyperactivity, confidence intervals were large (g=0.42, 95% CI = -0.13-0.97, p=0.13, k=4) and were characterised by higher heterogeneity ($I^2=70\%$). While a large beneficial effect was reported by one study for child ratings of personal and emotional outcomes, confidence intervals were wide (g=0.62, 95% CI = -0.28-1.52, p=0.18) multiple studies including teacher- and parent-ratings reported minimal effects. Social skills outcomes for teacher ratings gave a medium, but not statistically significant beneficial effect (g=0.45, 95% CI = -0.04-0.94, p=0.07, k=3), but parent ratings indicated no effect. Other effect sizes were small or indicated no effect and were not statistically significant.

Overall there is some good evidence of beneficial effects for combined interventions in several outcome categories across raters. We can be quite confident of small effects for parent- and teacher-rated academic outcomes and large effects for ADHD combined symptoms. However, the evidence is less certain for inattention and hyperactivity/impulsivity symptom outcomes. Considering associated ADHD outcomes, there is evidence of beneficial effects for conduct problems, although the size of effects is uncertain. There is little evidence for the effects of combined interventions on personal/emotional and social outcomes.

Effectiveness of cognitive training interventions. Across all outcomes for the three studies reporting on cognitive training interventions (Steiner et al., 2011, 2014a; Egeland et al., 2013) only one statistically significant beneficial effect was found, this was a small effect on parent-rated inattention with confidence intervals indicating an effect in the range from no effect to a large effect (g = 0.36, 95% CI = 0.02–0.7, p = 0.4, k = 3). Inattention was also measured by child and teacher raters and effect sizes were smaller (g = 0.19, 95% CI = -0.22–0.59, p = 0.36, k = 2; g = 0.18, 95% CI = -0.15–0.51, p = 0.29, k = 3) and not statistically significant. A similar trend was seen for hyperactivity/impulsivity outcomes, where a small but uncertain effect was for parent-rating (g = 0.21, 95% CI = -0.13–0.55, p = 0.22, k = 3), but child-and teacher-rated hyperactivity/impulsivity reported effects as likely to be negative as beneficial (g = -0.17, 95% CI = -0.7–0.36, p = 0.53, k = 2; g = -0.07, 95% CI = -0.4–0.27, p = 0.69, k = 3). Across all outcomes there were no medium or large sized beneficial effects (g > 0.4), thus suggesting a lack of evidence of beneficial effect for these interventions.

Effectiveness of daily report card interventions. While only two studies reported effects for daily report cards interventions, one study did assess three different interventions: Jurbergs and colleagues had intervention groups where parents provided rewards (traditional daily report card) and two others with either teacher delivered rewards or no rewards (Palcic et al., 2009; Jurbergs et al., 2010). Effect sizes tended to be large and beneficial in this study, which is also the case for the meta-analysed outcomes that included the study by Fabiano et al. (2010). While effect sizes were often large across

outcomes, only teacher-rated academic outcomes were also statistically significant for Fabiano et al. (2010): g = 0.68, 95% CI = 0.17–1.19, p = 0.01. The large beneficial effect sizes in the meta-analyses that were not statistically significant for child-rated academic outcomes, teacher-rated ADHD Combined symptoms and observer classroom behaviour ratings were characterised by wide confidence intervals and high levels of heterogeneity (I^2 : 68–97%). There was only weak evidence for beneficial effects (g = 0.49, 95% CI = -0.02–1.01, p = 0.06, k = 1) for both teacher-rated conduct and social skills outcomes. As a whole daily report cards were characterised by medium to large beneficial effects with a lack of confidence in the precision of these effects.

Effectiveness of neurofeedback interventions. Eight studies assessed neurofeedback interventions (Omizo, 1980a,b; Rivera & Omizo, 1980; Omizo & Michael, 1982; Denkowski et al., 1983; Denkowski & Denkowski, 1984; Steiner et al., 2011, 2014a). Unlike the eight combined intervention studies, effect sizes here were typically small or negligible. Only two statistically significant large effects were found for child-reported academic outcomes (g = 0.72, 95% CI = 0.27–1.17, p = 0.002, k = 2) and inattention symptoms (g = 0.82, 95% CI = 0.39–1.26, p < 0.001, k = 3). However, when inattention symptoms were rated by teachers and parents there was weak evidence of small beneficial effects (g = 0.28, 95%CI = -0.19 - 0.74, p = 0.24, k = 2; g = 0.28, 95% CI = -0.22 - 0.78 p = 0.27, k=2). Indeed, across all symptom outcomes children's ratings were medium to large, but teachers were minimal. When personal and emotional outcomes were rated by children and observers, large effect sizes were reported but confidence intervals were very wide (g = 0.86, 95% CI = -0.46 - 2.19, p = 0.2, k = 3;g = 0.65, 95% CI = -0.7-1.99, p = 0.35, k = 2) and heterogeneity was large $(I^2 = 84\%-96\%)$. Overall there may be some promise for the effect of neurofeedback on academic and personal and emotional outcomes, but effects reported have wide confidence intervals were exclusively from studies conducted in the 1980s and have not been replicated since.

Effectiveness of relaxation interventions. Two studies reported the effects of relaxation interventions (Denkowski & Denkowski, 1984; Khilnani et al., 2003). Where meta-analyses could be conducted for teacher-rated conduct and observer personal and emotional outcomes effects were small and not statistically significant (g = 0.34, 95% CI = -0.23–0.9, p = 0.24, k = 2; g = 0.3 95% CI = -0.35–0.94, p = 0.37, k = 2). Confidence intervals for all effects reported are wide, given the small sample sizes in the two studies. Large statistically significant beneficial effects were seen for teacher-rated personal and emotional (g = 0.91, 95% CI = 0.23–1.58, p = 0.01) and social outcomes (g = 0.82, 95% CI = 0.08–1.57, p = 0.03) in one study (Khilnani et al., 2003). Effect sizes were typically larger for this study than Denkowski and Denkowski (1984), with teacher-rated hyperactivity/impulsivity symptoms (g = 0.6, 95% CI = -0.13–1.33, p = 0.11) and inattention symptoms (g = 0.41, 95% CI = -0.32–1.13, p = 0.27) giving medium to large beneficial effects, although with wide confidence intervals. Only the massage intervention in Khilnani et al. (2003) relatively

small study suggests promise for relaxation interventions at this time, but with a lack of precision for the true effect of the intervention.

Effectiveness of self-monitoring interventions. Two studies assessed self-monitoring interventions (Bloomquist et al., 1991; Cloward, 2003). Effect sizes reported were typically medium or very large, but with wide confidence intervals, owing to the very small samples in these studies. Meta-analysis was only possible for teacher-rated inattention symptoms resulting in an effect size range from very large harm to very large benefits (g = 1.03, 95% CI = -1.15–3.22, p = 0.35). There was substantial heterogeneity for this analysis ($I^2 = 77\%$) highlighting differences between the two studies. For effect sizes reported by Cloward (2003), only observer classroom behaviour showed a statistically significant large beneficial effect (g = 2.89, 95% CI = 0.75– 5.03, p = 0.01). A large effect for teacher-rated ADHD combined symptoms (g = 1.55, 95% CI = -0.21-3.31, p = 0.08) and medium effects for teacher-rated hyperactivity/impulsivity (g = 0.47, 95% CI = -0.31–1.25, p = 0.24) and social skills outcomes (g = 0.45, 95% CI = -0.36-1.26, p = 0.28) were not statistically significant. Very wide confidence intervals indicate the small sample sizes of both study and therefore the lack of clarity regarding the effects of self-monitoring interventions at this time.

Effectiveness of study and organisation skills training. Five studies reported the effects of study and organisation skills training (Langberg et al., 2008, 2012, 2018; Iseman & Naglieri, 2011; Evans et al., 2016). Only parent-rated academic outcomes provided a statistically significant large beneficial effect (g = 0.69, 95% CI = 0.24–1.14, p = 0.002, k = 4). However, high heterogeneity ($I^2 = 87\%$) suggests differences between the four studies. Furthermore, child- and teacher-rated academic outcomes showed weak evidence of beneficial effects, with the three teacher-rated studies indicating confidence in no effect (g = 0.26, 95% CI = -0.38-0.91, p = 0.42, k = 1; g = 0.05, 95% CI = -0.08-0.17, p = 0.45, k = 3). It was not the case that teacher and parent ratings came from different studies, indicating the trend for parent-reports of larger effects for school-based interventions than teachers, although for study and organisation skill training parents were often rating the effects seen at home regarding homework. All other effect sizes for symptom, conduct and personal and emotional outcomes were small or negligible. Overall findings do not indicate effectiveness of study and organisational skills interventions when they are the main focus of interventions.

Effectiveness of task modification interventions. Finally two studies assessed effects of task modification interventions, game-based and music curricula respectively (Chacona, 2008; Cassar & Jang, 2010). Meta-analysis was not possible as no common outcome was assessed by both studies. Only two outcome categories were reported for each study. A statistically significant and large beneficial effect was found for teacher-rated classroom behaviour by Cassar and Jang (2010): g = 0.97, 95% CI = 0.44–1.5, p < 0.001. That the confidence interval is not wider is surprising given this study has the smallest sample size of included studies (n = 6). No evidence for other effects was found. Overall there is a lack of evidence for beneficial effects of

these curriculum-based interventions or task modifications more generally at this time.

Summary of meta-analysis findings. Eight categories of school-based interventions for ADHD were analysed for effectiveness according to different outcomes and raters. There is strongest evidence of beneficial effects for combined interventions, although there was heterogeneity across different types of outcomes, these interventions may be more effective for ADHD combined symptoms, academic outcomes and conduct problems, than other outcomes. The question remains as to which components of combined interventions might be more effective and whether there is an additive effect, the QCA analysis can help to explore this.

There was also some promise of beneficial effects of daily report cards. Pooled effects from two studies were large for all outcomes, but imprecise with large statistical heterogeneity reported. There were mixed findings for neurofeedback, relaxation and self-monitoring interventions. Findings were characterised by beneficial effects only indicated across some outcomes and raters assessed and imprecision in the effects reported. Despite a lack of clear evidence of benefit across a wider range of outcomes and raters available, there was a beneficial effect for neurofeedback on academic outcomes. There was a lack of evidence of effect for cognitive training, study and organisation skills training and task modification.

Meta-regression of intervention types

To test the type of intervention as a moderator, a meta-regression model was fitted to each outcome/rater dyad when there were at least eight studies that provided relevant effect size data. The omnibus test of moderator's statistic, Q_M , was calculated for the different outcomes. Analysis for nine different outcome/rater dyads was possible. Only teacher-rated academic outcomes ($Q_M = 9.43$, df = 2, p < 0.001), and teacher-rated ADHD-combined outcomes ($Q_M = 11.79$, df = 4, p = 0.019) showed a statistically significant result. For teacher-rated academic outcomes Daily Report Cards showed large effects (g = 0.68, 95% CI = 0.17–1.19), Combined interventions showed a small effect (g = 0.3, 95% CI = -0.02–0.61) and study skills and organisation training a negligible effect (g = 0.05, 95% CI = -0.08–0.17). Confidence intervals indicate effects that are likely to be more beneficial for Daily Report Cards than Study Skills and Organisational Training.

For teacher-rated ADHD combined symptoms Combined, Daily Report Card and Self-monitoring interventions revealed larger effects (g = 0.62, 95% CI = -0.11–1.35; g = 1.55, 95% CI = -0.21–3.31)) than Neurofeedback and Cognitive Training (g = 0.12, 95% CI = -0.38–0.61; g = 0.06, 95% CI = -0.29–0.40). Child-rated academic outcomes, teacher-rated conduct, hyperactivity/impulsivity rated by both teachers and parents, teacher-rated social skills and teacher- or parent-rated inattention all indicated no moderation effect by type of intervention. It is of note that meta-regression was also possible for child-rated academic outcomes and teacher- rated inattention and with data for more intervention categories there was no moderation by intervention type for these raters. Overall, for a small amount of outcomes and

raters there were statistically significant differences in effects across intervention types. Often this was in line with the general trends for the meta-analytic result.

Qualitative comparative analysis findings

Building the data table. As 17 RCTs included in the systematic review reported academic outcomes, they were included in the QCA. There were actually 22 'cases', as one study included three intervention groups (Palcic et al., 2009; Jurbergs et al., 2010) and three studies included two intervention groups (Denkowski & Denkowski, 1984; Evans et al., 2016; Langberg et al., 2018). Coding of the conditions according to fuzzy set logic was agreed by two reviewers after discussion with the review team. One reviewer extracted data from original studies and this was checked by another reviewer with any disagreements resolved through discussion. The codes 0, 0.33, 0.67, 1 were used as necessary to refer to partial or full membership of the condition for each case. The effect sizes for academic outcomes were also converted to fuzzified values using the calibrate command in the R 3.2.3 software package QCA. Thresholds of Hedge's g of 0.1, 0.4 and 1.0 were used given the spread of effect sizes for the cases and 0.4 as a medium effect size (Hattie 2008).

The data extraction and coding gave us a 'data table', i.e. a table consisting of rows that represent the cases (interventions tested in studies) and columns representing the conditions and outcome coded between 0 and 1. The nine conditions appearing in the data table were whether: (1) study and organisational skills were trained, (2) Behaviour modification was used, (3) Intervention aimed to improve self-regulation, (4) Intervention is personalised to individual recipient, (5) Intervention is delivered in the classroom, (6) Intervention is delivered one-to-one, (7) Teacher delivers intervention, (8) Intervention aims to improve relationships for child, (9) Total intervention hours were over 10 hours (see Appendix 3 for data table and criteria for coding).

Constructing and checking a 'truth table'. Because four to six conditions would usually be advised (Berg-Schlosser & De Meur, 2005) given the inclusion of 22 cases in the QCA, an iterative process was followed when constructing the truth table and determining the final conditions used. We initially considered the four conditions that fit the support school-based difficulties category depicted in the logic model (see Figure 1): behaviour modification, study skills, self-regulation and relationships. Selfregulation and relationships appeared to be conditions that together could explain effectiveness, but behaviour modification and study skills were not conditions that helped to distinguish more effective interventions from less effective ones, they were therefore not included in the final analysis. We then added the needs of children with ADHD conditions to the draft truth table: personalisation, delivery one-to-one and total hours of intervention. It became clear that self-regulation and delivery one-toone were features of interventions that often were present in effective configurations, with personalisation and relationships (sometimes the absence of relationships) also featuring, but total hours did not seem to hold much explanatory power and was therefore removed from the analysis. Finally, we added the regular education conditions: delivered in classroom and teacher delivers, which both helped explain the configurations that were effective (<0.8 sufficiency). However, there was

considerable overlap between delivery in the classroom and by the teacher, so delivery in the classroom was prioritised given that theorising suggested this condition would respond to the difficulties faced when students with ADHD are withdrawn from their regular classroom. This meant that five conditions appeared in the final truth table: Personalisation, delivered one-to-one, self-regulation, relationships and delivered in classroom (see Table 5).

Because self-regulation and delivery one-to-one were always present in configurations that gave effective academic outcomes, we considered whether one or both of these conditions would be enough to clearly explain the causal path to effectiveness, but found that the other three conditions were also important. Indeed, it was not enough to say that the presence of self-regulation and/or delivery one-to-one gave effective outcomes as for some studies the outcome was ineffective when these conditions were present. Note that there are a range of configurations that are effective and ineffective according to the sufficiency inclusion score of 0.8 and that 9 of 22 cases appear in the effective configurations. Such a spread is desirable.

Boolean minimisation. This stage aims to simplify the five effective configurations from the data table. The intermediate solution that accounts for remainders—those configurations (n = 19) where no cases provide information—and predicts that the presence of the five conditions should lead to effectiveness, as per the logic model, gave two pathways to effectiveness (see Figure 3). The solution coverage of 0.606 indicates the proportion of cases with an effective intervention that fit either pathway. Checks of this model indicated no contradictory configurations and the model does not also explain ineffective academic outcomes, which suggests a good fit for the solution.

Turning to the pathways to effectiveness for academic outcomes, both include the presence of self-regulation and one-to-one delivery as part of the intervention. The first pathway also includes the absence of improving relationships. This implies that when interventions targeted self-regulation and were delivered by an individual to the child recipient, but there is no sign that child relationships are targeted, the intervention is effective for academic outcomes. In the second pathway the presence of class-room delivery and personalisation replaces the absence of relationships. So this causal pathway suggests that interventions that include: self-regulation, personalisation and are delivered one-to-one in the classroom are effective for academic outcomes.

Logical remainders. Although there were 19 configurations out of a possible 32 that were remainders (meaning no cases provided evidence for effectiveness or ineffectiveness), some of these configurations would not be expected to fit an intervention. It would be useful to have further data on configurations where interventions are delivered in the classroom, one-to-one and improved relationships were targeted, as three remainders include this as part of the configuration. Aside from this, there were no notable configurations that were not seen frequently in the cases available.

Interpretation. The first causal pathway was unexpected given the prediction that the conditions might all increase academic outcomes, as is seen in the truth table for the case Fabiano et al. (2010), but it is found that when interventions target self-regulation skills, are delivered one-to-one, but do not aim to improve relationships,

Table 5. QCA truth table

Conditions					Outcome		Sufficiency	
Self- regulation	Classroom delivery	One-to-one delivery	Personalised	Relationships	EFFECTIVE	No. of cases	inclusion	Proportional reduction in inconsistency
1	1	1	1	0	1	2	1	1
1	0	1	1	0	1	1	1	-
1	1	1	0	0	1	1	1	1
1	0	1	0	0	1	4	0.905	0.816
1	1	1	1	1	1	1	0.902	0.763
1	1	0	1	1	0	1	0.665	0
1	0	1	1	1	0	3	0.65	0.346
0	1	1	0	0	0	1	0.64	0.613
1	0	0	1	1	0	3	0.535	0.137
0	0	1	1	0	0	1	0.464	0.057
0	0	0	0	0	0	2	0.426	0
1	0	0	0	0	0	1	0.391	0
0	1	0	0	0	0	1	0.274	0

Bold rows indicate sufficiency inclusion score $\geq 0.8.$

academic outcomes are effective. The nine interventions that provided evidence for this pathway were categorised as neurofeedback, study skills and organisation training and daily report card interventions. The daily report card interventions here often featured rewards delivered by parents or teachers, but were not indicative of improved relationships between provider and recipient or targeting relationships more generally (Palcic et al., 2009; Jurbergs et al., 2010). For study skills and organisation training interventions, the meta-analysis provided mixed effectiveness results for academic outcomes. The inclusion of self-regulation targets that both encourage the student with ADHD to monitor and self-control behaviour and in particular one-to-one delivery, appears to distinguish effective study skills and organisation training from less effective examples.

Interpretation of the second causal pathway is relatively straightforward. The logic model would predict that each condition could together increase effectiveness for academic outcomes and in this causal pathway, four of the five conditions are present. In isolation we might speculate that "relationships" is not a necessary condition because elements of personalisation, one-to-one delivery and a classroom setting may indirectly improve relationships. The three interventions that provide evidence for this pathway were all the daily report card interventions that included rewards for meeting targets (Palcic et al., 2009; Fabiano et al., 2010; Jurbergs et al., 2010). Self-regulation and one-to-one delivery are common features of both causal pathways. We can conclude that self-regulation and one-to-one delivery are important for academic outcomes to improve, although they are not sufficient alone. In the discussion section we consider the fit of this outcome with previous literature and the logic model.

Discussion

Summary of findings

This review synthesised RCTs on the effectiveness of non-pharmacological interventions for children with ADHD in school settings. Twenty-eight studies were included

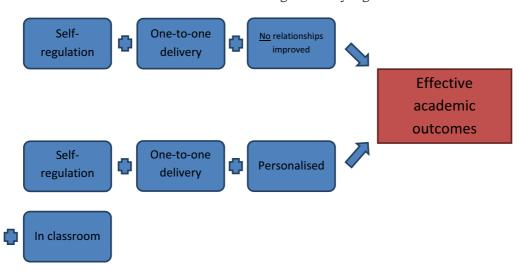


Figure 3. Pathways to effectiveness from QCA findings

that reported effects across eight different types of interventions. Outcomes were categorised according to eight types and the rater type was also distinguished. Included studies were most often published in peer-reviewed journals, took place in the USA and included primary or elementary school-aged children with ADHD. The quality and risk of bias of included studies was assessed. The included studies were of low study quality according to criteria typically used to assess RCTs in health research (Higgins et al., 2011). They rarely reported how they concealed allocations prior to assignment, tended not to use raters blinded to treatment group and a small number of studies assessed intervention effects beyond treatment, with a 6 month follow-up rare

Research question one was addressed through calculation of effect size and metaanalysis methods. Consideration across the eight categories of school-based intervention indicate evidence of beneficial effects for combined interventions, those that include more than one main intervention part, for outcomes including ADHD combined symptoms, academic outcomes and conduct problems. There was also some indication of large beneficial effects for daily report card interventions, but the confidence of the true effect was very wide. For other types of interventions, there is less evidence of beneficial effects, although neurofeedback interventions may improve academic outcomes.

Research question two was also addressed more directly through meta-regression methods, to consider which types of school-based interventions for students with ADHD are more effective than others. There was some evidence of moderation of effectiveness by type of intervention for three outcomes and raters. For teacher-rated academic outcomes, daily report cards appear more likely to be beneficial than study skills and organisation training. However, there were no differences between intervention types for child rated academic outcomes, which may call into question this finding. There was also evidence that for teacher-rated ADHD combined symptoms outcomes, daily report card and self-monitoring interventions were more effective than neurofeedback and cognitive training. The limited number of studies available for each meta-regression analysis meant that other variables were not able to be explored in the model, such as participant characteristics and school setting. The differences between intervention types discussed above should be considered tentatively, as other variables could also explain the findings. Had there been clearer indication of certain intervention types being more effective than others, this would have been considered further.

QCA was undertaken to explore which components of interventions might be necessary for effective academic outcomes. Seventeen RCTs provided data for this analysis. An iterative process of selecting potential conditions according to a logic model was followed, with nine conditions considered during the analysis and five used in the final truth table and solution: intervention aimed to improve self-regulation; intervention is personalised to individual recipient; intervention is delivered in the classroom; intervention is delivered one-to-one; intervention aims to improve relationships for child.

The simplified solution gave two causal pathways to effective academic outcomes. One configuration showed interventions that aimed to improve self-regulation and were delivered one-to-one, but did not aim to improve relationships improved

academic outcomes. A second configuration included presence of conditions where the intervention aimed to improve self-regulation, was personalised to the individual recipient and was delivered one-to-one in the classroom, which together improved academic outcomes.

Relation to previous literature

The meta-analysis findings hold differences to systematic reviews of non-pharmacological interventions for children and young people with ADHD across settings. Evans et al. (2018) conclude that organisation training met criteria for a well-established treatment, but combined training programmes only met criteria for a probably efficacious treatment. We found more evidence for the effects of combined training programmes and no effect of study and organisational training. Bikic et al. (2017) reported only modest improvements in symptoms of inattention and academic performance for organisation skill training, so the current findings are more in line with their focused review, although their work suggests that these types of interventions may be more effective when delivered in clinical settings. We found similar findings to Evans et al. (2018) in relation to two other types of intervention; according to evaluation criteria (Silverman & Hinshaw, 2008), they considered neurofeedback only possibly efficacious and cognitive training to be an experimental treatment.

The current study provides a more nuanced picture of intervention effects than previous reviews of school-based interventions. It considers intervention types with more specificity than DuPaul and colleagues (2012) who found that contingency management, academic intervention and cognitive-behavioural interventions all were associated with positive effects for academic and behavioural outcomes, although this was across study designs, rather than for higher quality research designs (e.g. RCTs). Contingency management was not a separate intervention category in the current systematic review because behaviour modification techniques were always seen alongside other intervention elements and therefore appear in five of the eight studies whose interventions were categorised as combined. Miranda et al. (2006) concluded that school-based interventions as a whole were effective in the short-term for classroom behaviour and academic performance and interventions with multiple components were particularly effective. We find support for the latter conclusion. The QCA responds to the need identified in this previous review to determine which specific techniques of multimodal interventions produce improvements (Miranda et al., 2006). It is notable that these two previous reviews focus on school outcomes, namely academic outcomes and behaviour. Our review also considers ADHD symptoms and associated difficulties in the school setting. This is important given the call for the treatment of mental ill health in schools (Fazel et al., 2014) and the lack of evidence for school-based treatment recommendations in the latest NICE treatment guidelines for children and young people with ADHD (NICE, 2018).

Iznardo et al. (2017) reviewed the effectiveness of daily report cards for children with ADHD, finding medium effects for teacher rated ADHD symptoms in a wider range of study designs than RCTs. This lends support to the beneficial effects reported in the current review, which were large but imprecise given the limited amount of RCTs (n = 2). The tentative findings regarding the effectiveness of

school-based neurofeedback for academic outcomes, appears to be novel. Several previous reviews (e.g. Willis et al., 2011) investigate the effectiveness of neurofeedback in broader settings and do not include school outcomes.

It is noteworthy, given the focus on academic outcomes in the QCA performed in the current study, that a previous review focused on academic outcomes (Trout et al., 2007). However, we find rather different information in the current review, with participants being more representative of the ADHD population and comparison across methodologically similar studies feasible. Unlike Trout et al. (2007), we were able to draw conclusions about effects of interventions on academic outcomes and saw application of neurofeedback and relaxation interventions in school settings, therefore extending this previous work.

Richardson et al. (2015) reported that moderator analyses were not able to clarify which intervention features were linked with effectiveness for school-based interventions for ADHD in their systematic review. Meta-regression analyses of intervention type as moderating variables and in particular the QCA for academic outcomes, provide more suggestions regarding components of interventions that are linked with effectiveness. As the meta-regression uses unique categories of interventions in this study and we are not aware of any previous QCA on the topic, these elements cannot be directly compared with previous findings in the literature.

The QCA can be considered in relation to the logic model, drawn from previous literature, to theorise how conditions of interventions may impact academic outcomes. Previous literature can also help further interpret the configuration of intervention components shown to lead to beneficial academic outcomes. As a previous review informed the selection of conditions, it is not surprising that Moore et al. (2016) review of attitudes towards and experience of interventions can help to interpret the QCA findings. One-to-one delivery and personalising interventions respond to the differing needs of children with ADHD. Delivery of interventions in the classroom avoids issues of stigma, strain on peer relationships and, of particular relevance to academic outcomes, mean that children in regular education miss less curriculum content. Other previous work stresses the importance of self-regulation as a key challenge for children with ADHD in school settings (Barkley, 1997; Gwernan-Jones et al., 2015a). Furthermore, Purdie et al. (2002) reported strong effects for self-regulation interventions both in and out of school settings for children with ADHD. Therefore support is found for the importance of self-regulation components of interventions for academic outcomes.

It was surprising that relationships are a component that should not appear in the configuration with self-regulation and one-to-one intervention delivery for effective academic outcomes. Teachers see relationships that children with ADHD hold as key to their success in school (Moore et al., 2017). Perhaps with focus specifically on academic outcomes after often relatively short interventions (mean 20.2 hours), self-regulation and one-to-one delivery needs to focus on schoolwork, rather than relationships.

The second causal pathway includes the presence of conditions where the intervention aimed to improve self-regulation, was personalised to the individual recipient and was delivered one-to-one in the classroom. The implication is that the presence of these conditions would be predicted to also lead to effective academic outcomes in

a different type of intervention. However, all the cases (interventions) providing evidence for this configuration were daily report card interventions with rewards. Thus, it would be naïve not to suggest that this pathway might simply be further evidence for the effectiveness of daily report cards for ADHD when they include rewards for meeting targets given at home or in school.

Strengths and limitations

This systematic review of school-based interventions for children with ADHD extends previous reviews (DuPaul et al., 2012; Richardson et al., 2015), by categorising interventions in a way that allowed for comparison between different types of similar interventions. The review followed best practice guidelines for systematic reviews (CRD, 2009) and was inclusive with regard to date and publication status, in order to consider as much relevant, comparable evidence as possible. The review included relatively strict inclusion criteria, so that all participants in studies were either diagnosed with ADHD and/or showing symptoms at a diagnosable level at baseline and RCT design. This differs from several previous reviews that make claims about treatment for ADHD (e.g. Fabiano et al., 2009; Richardson et al., 2015). While this is a strength of the current review, evidence from other studies with subclinical samples and lower quality designs may be of relevance to teachers considering the evidence for the use of interventions with students who have ADHD-related difficulties, regardless of diagnosis (e.g. DuPaul et al., 2006; Tymms & Merrell, 2006; Rabiner et al., 2010; Owens et al., 2012; Sayal et al., 2015).

Limitations of this systematic review include the applicability of findings. Most studies were conducted in the USA and only one study had participants who were all of secondary/high school age. Future research should explore different populations as the context of education and health systems will influence what is offered and how it is experienced. In particular, future studies need to address whether interventions are effective across age groups. Although the categorisation of interventions and outcomes was clear, the wide range of school-based treatments and measures of impact, meant that relatively small numbers of studies provided evidence that could be pooled in meta-analysis or assessed in meta-regression. Estimates of between-study heterogeneity can be erroneous with small numbers of studies (Borenstein et al., 2009), and although we applied a condition of at least eight studies for any outcome-rater combination when comparing effect sizes across different types of intervention (meta-regression), these results should be interpreted with caution.

QCA as an analytical method for systematic review data is iterative and should be theoretically informed. Analysis of other outcomes would therefore require a new logic model, conditions and data extraction. While the QCA arguably provides a clearer response to research question three than the other methods of synthesis provide for the other research questions, there are a number of caveats to consider. First, we have attempted to carefully report meta-analysis results with references to magnitude of the effect size, statistical significance and confidence intervals. For a fuzzy-set QCA, the outcome needs to be on a scale from 0 to 1. We calibrated the effect sizes for academic outcomes to the binary scale, rather than select arbitrary categories, but they do not consider confidence intervals.

QCA is limited to using conditions that are reported in included studies. While, we consulted previous literature to theorise how conditions might impact academic outcomes, not all conditions that might be relevant will be reported in a journal article or have the necessary spread of membership and non-membership of a condition. For instance, we were interested in whether there was a home element of interventions, but this was present for only five cases, so did not have the necessary spread of membership to be tested.

The two causal pathways from the QCA give clear implications for components of interventions that are predicted to improve academic outcomes. However, the utility of the two pathways as currently expressed can be questioned. Not seeking to improve relationships is identified as an important part of interventions in the first pathway. It may be that the interventions that do not target relationships in their one-to-one delivery have something else in common. If rather than not focusing on relationships, these interventions did include other features that have not been considered in the analysis, this would be a more palatable message, rather than recommending not to include something in an intervention that is widely considered to be important for wider school success (Moore et al., 2017).

The second pathway is evidenced by cases that are all the daily report card interventions that involve rewards given to children who meet their targets. While, the implication is that there would be benefit to the inclusion of self-regulation, personalisation and delivery one-to-one in the classroom for other interventions if this was implemented, a simplified solution, would be to say that the QCA finds that one pathway to academic outcomes is to have an intervention that is a daily report card with rewards.

The focus of the current research questions were on ADHD generally, rather than including any analysis by further participant characteristics. As for previous systematic reviews (e.g. Richardson et al., 2015), we found that important details such as subtype of ADHD, severity of ADHD and participant age were rarely reported in included studies and they were even less likely to provide data for subgroups or analyse this. In relation to subtype, previous research suggests that there are differences in the long-term outcomes of children with different subtypes of ADHD. For example, the inattentive subtype is associated with poorer academic performance and impulsivity may actually be associated with positive academic outcomes for some children with ADHD difficulties (Merrell et al., 2017). None of the seven studies that reported multiple ADHD subtypes among their sample, explored how this moderated intervention effects. Few of these studies would have been powered for such an analysis, but this suggests future research ought to have sufficient power to report by ADHD subtype when an intervention intends to improve all ADHD symptoms.

The 2018 NICE guideline for the diagnosis and management of ADHD, recommends that any treatment plan should take into account the severity of ADHD symptoms and the impairment of the condition (NICE, 2018). Although included studies had samples that were all at a level of severity to indicate diagnosis, none provided details of which participants would be considered mild, moderate or severe according to DSM-5 recommendations (APA, 2013). Previous research has found that symptom severity is associated with academic

underachievement (Barry et al., 2002) and therefore may moderate the effectiveness of school-based interventions. Future research should explore this, as it may suggest that certain types of school-based intervention (e.g. study skills and organisational training) may be inappropriate or need to be tailored to children with more severe ADHD.

Implications for practitioners

School is a situation in which children with ADHD particularly struggle, and in which their difficulties can disrupt the education of other children (Moore et al., 2016). As with previous systematic reviews of non-pharmacological interventions in schools we found evidence of effectiveness, which suggests that both school mental health practitioners and other educators should consider how to offer such support to children with ADHD in their context. Our findings would suggest that a combination of approaches may improve ADHD combined symptoms, academic outcomes and conduct problems, but should not be expected to influence other outcomes. Our findings, when viewed alongside other broader reviews (Iznardo et al., 2017) would indicate that daily report cards may be a useful strategy to work with in school settings. Our investigation of the important components of interventions indicate that supporting emotional regulation, delivering interventions one to one and that do not place specific focus on the improvement of social relationships hold the most promise for improving the academic attainment of children with ADHD.

Conclusion

This systematic review that used multiple methods to synthesise data provides a comprehensive review of RCTs assessing the effectiveness of school-based interventions for ADHD. Meta-analysis demonstrates some beneficial effects for interventions that combine multiple components and some promise for daily report cards and neurofeedback for academic outcomes. We are however, unable to confidently pinpoint certain interventions that will work for children and young people with ADHD. The QCA method of synthesis takes this further and provides implications for intervention design, indicating the importance of components including self-regulation and one-to-one delivery for academic outcomes.

Acknowledgements

Preparation of this manuscript was supported in part by the NIHR Collaboration for Leadership in Applied Health Research and Care South West Peninsula (Pen-CLAHRC). The views and opinions expressed therein are those of the authors and do not necessarily reflect those of NIHR, the NHS or the Department of Health and Social Care.

We would like to thank Michelle Richardson, Rachel DBeis and Emily Rhodes for their assistance in previous related review work.

References

- Records included in the systematic review are preceded by an asterisk (*).
- Abikoff, H. (2009) ADHD psychosocial treatments: Generalization reconsidered, *Journal of Attention Disorders*, 13(3), 207–210. https://doi.org/10.1177/1087054709333385
- Abikoff, H. B., Jensen, P. S., Arnold, L. E., Hoza, B., Hechtman, L., Pollack, S. et al. (2002) Observed classroom behavior of children with ADHD: Relationship to gender and comorbidity, *Journal of Abnormal Child Psychology*, 30(4), 349–359. https://doi.org/10.1023/a: 1015713807297
- Able, S. L., Johnston, J. A., Adler, L. A. & Swindle, R. W. (2007) Functional and psychosocial impairment in adults with undiagnosed ADHD, *Psychological Medicine*, 37(1), 97–107.
- American Psychiatric Association (1980) Diagnostic and statistical manual of mental disorders (3rd edn) (Washington, DC, American Psychiatric Association).
- American Psychiatric Association (2013) *The diagnostic and statistical manual of mental disorders:* DSM 5, (Washington, DC, American Psychiatric Association).
- Barkley, R. A. (1997) Behavioral inhibition, sustained attention, and executive functions: Constructing a unifying theory of ADHD, *Psychological Bulletin*, 121(1), 65–94. https://doi.org/10.1037/0033-2909.121.1.65
- Barry, T. D., Lyman, R. D. & Klinger, L. G. (2002) Academic underachievement and attention-deficit/hyperactivity disorder: The negative impact of symptom severity on school performance, *Journal of school psychology*, 40(3), 259–283.
- Berg-Schlosser, D. & Cronqvist, L. (2005) Macro-quantitative vs. macro-qualitative methods in the social sciences—an example from empirical democratic theory employing new software, *Historical Social Research/Historische Sozialforschung*, 30(4), 154–175.
- Bikic, A., Reichow, B., McCauley, S. A., Ibrahim, K. & Sukhodolsky, D. G. (2017) Meta-analysis of organizational skills interventions for children and adolescents with attention-deficit/hyperactivity disorder, *Clinical Psychology Review*, 52, 108–123. https://doi.org/10.1016/j.cpr.2016. 12.004
- *Bloomquist, M. L., August, G. J. & Ostrander, R. (1991) Effects of a school-based cognitive-behavioral intervention for ADHD children, *Journal of Abnormal Child Psychology*, 19(5), 591–605. https://doi.org/10.1007/bf00925822
- Borenstein, M., Hedges, L. V., Higgins, J. & Rothstein, H. R. (2009) *Introduction to meta-analysis* (Chichester, UK, John Wiley). https://doi.org/10.1002/9780470743386
- *Cassar, A. G. & Jang, E. E. (2010) Investigating the effects of a game-based approach in teaching word recognition and spelling to students with reading disabilities and attention deficits, *Australian Journal of Learning Difficulties*, 15(2), 193–211. https://doi.org/10.1080/19404151003796516
- Catala-Lopez, F., Hutton, B., Nunez-Beltran, A., Page, M. J., Ridao, M., Macias Saint-Gerons, D., Catalá, M. A., Tabarés-Seisdedos, R. & Moher, D. (2017) The pharmacological and non-pharmacological treatment of attention deficit hyperactivity disorder in children and adolescents: A systematic review with network meta-analyses of randomised trials, *PLoS ONE*, 12(7), e0180355. https://doi.org/10.1371/journal.pone.0180355.
- Caye, A., Spadini, A. V., Karam, R. G., Grevet, E. H., Rovaris, D. L., Bau, C. H., Rohde, L. A. & Kieling, C. (2016) Predictors of persistence of ADHD into adulthood: A systematic review of the literature and meta-analysis, *European Child & Adolescent Psychiatry*, 25(11), 1151–1159. https://doi.org/10.1007/s00787-016-0831-8
- Centre for Reviews and Dissemination. (2009) Systematic reviews: CRDs guidance for undertaking reviews in health care, 3rd edn (York, University of York).
- *Chacona, S. M. (2008) Effect of world music drumming on auditory and visual attention skills of ADHD elementary students, *Dissertation Abstracts International: Section A: Humanities and Social Sciences*, 2008(68), 2817.
- *Cloward, R. D. (2003) Self-monitoring increases time-on-task of attention deficit hyperactivity disordered students in the regular classroom, *Dissertation Abstracts International Section A: Humanities and Social Sciences.*, 2003(64), 1524.

- Daley, D., Van der Oord, S., Ferrin, M., Danckaerts, M., Doepfner, M., Cortese, S. & Sonuga-Barke, E. J. S. on behalf of the E.A.G. Group (2014) Behavioral interventions in attention-deficit/hyperactivity disorder: A meta-analysis of randomized controlled trials across multiple outcome domains, *Journal of the American Academy of Child & Adolescent Psychiatry*, 53(8), 835–847. e835. https://doi.org/10.1016/j.jaac.2014.05.013
- *Denkowski, K. M. & Denkowski, G. C. (1984) Is group progressive relaxation training as effective with hyperactive children as individual EMG biofeedback treatment?, *Biofeedback and Self-regulation*, 9(3), 353–364. https://doi.org/10.1007/bf00998978
- *Denkowski, K. M., Denkowski, G. C. & Omizo, M. M. (1983) The effects of EMG-assisted relaxation training on the academic performance, locus of control, and self-esteem of hyperactive boys, *Biofeedback and Self-regulation*, 8(3), 363–375. https://doi.org/10.1007/bf00998746
- Department for Education and Department of Health and Social Care. (2015) Guidance on the special educational needs and disability (SEND) system for children and young people aged 0 to 25, from 1 September 2014. Statutory code (London, DfE and DHSC).
- DuPaul, G. J., Eckert, T. L. & Vilardo, B. (2012) The effects of school-based interventions for attention deficit hyperactivity disorder: A meta-analysis 1996–2010, School Psychology Review, 41(4), 387–412.
- DuPaul, G. J., Jitendra, A. K., Volpe, R. J., Tresco, K. E., Lutz, J. G., Junod, R. E. V., Cleary, K. S., Flammer, L. M. & Mannella, M. C. (2006) Consultation-based academic interventions for children with ADHD: Effects on reading and mathematics achievement, *Journal of Abnormal Child Psychology*, 34(5), 633–646. https://doi.org/10.1007/s10802-006-9046-7
- DuPaul, G. J., Power, T. J., Anastopoulos, A. D. & Reid, R. (1998) ADHD rating scale-IV: Checklists, norms and clinical interpretation (New York, Guilford).
- *Egeland, J., Aarlien, A. K. & Saunes, B. K. (2013) Few effects of far transfer of working memory training in ADHD: A randomized controlled trial, *PLoS ONE*, 8(10), e75660. https://doi.org/10.1371/journal.pone.0075660
- *Evans, S. W., Langberg, J. M., Schultz, B. K., Vaughn, A., Altaye, M., Marshall, S. A. & Zoromski, A. K. (2016) Evaluation of a school-based treatment program for young adolescents with ADHD, Journal of Consulting and Clinical Psychology, 84(1), 15–30. https://doi.org/10.1037/ccp00000057
- Evans, S. W., Owens, J. S., Wymbs, B. T. & Ray, A. R. (2018) Evidence-Based Psychosocial Treatments for Children and Adolescents With Attention Deficit/Hyperactivity Disorder, *Journal of Clinical Child & Adolescent Psychology*, 47(2), 157–198. https://doi.org/10.1080/15374416. 2017.1390757.
- *Evans, S. W., Schultz, B. K. & DeMars, C. E. (2014) High school-based treatment for adolescents with attention-deficit/hyperactivity disorder: Results from a pilot study examining outcomes and dosage, *School Psychology Review*, 43(2), 185–202.
- *Evans, S. W., Schultz, B. K., DeMars, C. E. & Davis, H. (2011) Effectiveness of the challenging horizons after-school program for young adolescents with ADHD, *Behavior Therapy*, 42(3), 462–474. https://doi.org/10.1016/j.beth.2010.11.008
- Fabiano, G. A., Pelham, W. E. Jr, Coles, E. K., Gnagy, E. M., Chronis-Tuscano, A. & O'Connor, B. C. (2009) A meta-analysis of behavioral treatments for attention-deficit/hyperactivity disorder, Clinical Psychology Review, 29(2), 129–140. https://doi.org/10.1016/j.cpr.2008.11.001
- Fabiano, G. A., Schatz, N. K., Aloe, A. M., Chacko, A. & Chronis-Tuscano, A. (2015) A systematic review of meta-analyses of psychosocial treatment for attention-deficit/hyperactivity disorder, Clinical Child and Family Psychology Review, 18(1), 77–97. https://doi.org/10.1007/ s10567-015-0178-6.
- *Fabiano, G. A., Vujnovic, R. K., Pelham, W. E., Waschbusch, D. A., Massetti, G. M., Pariseau, M. E. & Greiner, A. R. (2010) Enhancing the effectiveness of special education programming for children with attention deficit hyperactivity disorder using a daily report card, *School Psychology Review*, 39(2), 219–239.
- Faraone, S. V., Asherson, P., Banaschewski, T., Biederman, J., Buitelaar, J. K., Ramos-Quiroga, J. A., Rohde, L. A., Sonuga-Barke, E., Tannock, R. & Franke, B. (2015, August 6) Attention-

- deficit/hyperactivity disorder, *Nature Reviews Disease Primers*, 2015, 15020 https://doi.org/10.1038/nrdp.2015.20.
- Fazel, M., Hoagwood, K., Stephan, S. & Ford, T. (2014) Mental health interventions in schools in high-income countries, *The Lancet Psychiatry*, 1(5), 377–387. https://doi.org/10.1016/s2215-0366(14)70312-8
- Fletcher, J. (2007) What is heterogeneity and is it important? *British Medical Journal*, 334(7584), 94–96. https://doi.org/10.1136/bmj.39057.406644.68
- Greene, R. W., Beszterczey, S. K., Katzenstein, T., Park, K. & Goring, J. (2002) Are students with ADHD more stressful to teach? Patterns of teacher stress in an elementary school sample, *Journal of Emotional and Behavioral Disorders*, 10(2), 79–89. https://doi.org/10.1177/10634266020100020201
- Gwernan-Jones, R., Moore, D. A., Cooper, P., Russell, A., Richardson, M., Rogers, M., Thompson-Coon, J., Stein, K., Ford, T. J. & Garside, R. (2015a). A systematic review and synthesis of qualitative research: The influence of school context on symptoms of attention deficit hyperactivity disorder, *Emotional and Behavioural Difficulties*, 21(1), 83–100.
- Gwernan-Jones, R., Moore, D. A., Garside, R., Richardson, M., Thompson-Coon, J., Rogers, M., Cooper, P., Stein, K. & Ford, T. (2015b) ADHD, parent perspectives and parent–teacher relationships: Grounds for conflict, *British Journal of Special Education*, 42(3), 279–300. https://doi.org/10.1111/1467-8578.12087
- Harborne, A., Wolpert, M. & Clare, L. (2004) Making sense of ADHD: A battle for understanding? Parents' views of their children being diagnosed with ADHD, *Clinical Child Psychology and Psychiatry*, 9(3), 327–339. https://doi.org/10.1177/1359104504043915
- Hattie, J. (2009) Visible learning: A synthesis of over 800 meta-analyses relating to achievement (London, Routledge).
- Hedges, L. V. & Olkin, I. (1995) Statistical method for meta-analysis (London, Academic press).
- Higgins, J. P., Altman, D. G., Gøtzsche, P. C., Jüni, P., Moher, D., Oxman, A. D., Savović, J., Schulz, J. F., Weeks, L. & Sterne, J. A. C.(2011) The Cochrane Collaboration's tool for assessing risk of bias in randomised trials, *British Medical Journal*, 343, d5928. https://doi.org/10.1136/bmj.d5928
- Hire, A. J., Ashcroft, D. M., Springate, D. A. & Steinke, D. T. (2018) ADHD in the United Kingdom: Regional and socioeconomic variations in incidence rates amongst children and adolescents (2004–2013), Journal of Attention Disorders, 22(2), 134–142. https://doi.org/10.1177/1087054715613441
- Hopewell, S., McDonald, S., Clarke, M. J. & Egger, M. (2007), Grey literature in meta-analyses of randomized trials of health care interventions, *Cochrane Database of Systematic Reviews*, 2. https://doi.org/10.1002/14651858.mr000010.pub3
- *Iseman, J. S. & Naglieri, J. A. (2011) A cognitive strategy instruction to improve math calculation for children with ADHD and LD: A randomized controlled study, *Journal of Learning Disabilities*, 44(2), 184–195. https://doi.org/10.1177/0022219410391190
- Iznardo, M., Rogers, M. A., Volpe, R. J., Labelle, P. R. & Robaey, P. (2017) The effectiveness of daily behavior report cards for children with ADHD: A meta-analysis, *Journal of Attention Disorders*, 1087054717734646.https://doi.org/10.1177/1087054717734646
- Jitendra, A. K., DuPaul, G. J., Volpe, R. J., Tresco, K. E., Vile Junod, R. E., Lutz, J. G. et al. (2007) Consultation-based academic intervention for children with attention deficit hyperactivity disorder: School functioning outcomes, *School Psychology Review*, 36(2), 217–236.
- *Jurbergs, N., Palcic, J. L. & Kelley, M. L. (2010) Daily behavior report cards with and without home-based consequences: Improving classroom behavior in low income, African American children with ADHD, *Child & Family Behavior Therapy*, 32(3), 177–195. https://doi.org/10.1080/07317107.2010.500501
- Kahwati, L., Jacobs, S., Kane, H., Lewis, M., Viswanathan, M. & Golin, C. E. (2016) Using qualitative comparative analysis in a systematic review of a complex intervention, *Systematic Reviews*, 5(1), 82. https://doi.org/10.1186/s13643-016-0256-y

- *Khilnani, S., Field, T., Hernandez-Reif, M. & Schanberg, S. (2003) Massage therapy improves mood and behavior of students with attention-deficit/hyperactivity disorder, *Adolescence*, 38 (152), 623–638.
- Kortekaas-Rijlaarsdam, A. F., Luman, M., Sonuga-Barke, E. & Oosterlaan, J. (2018) Does methylphenidate improve academic performance? A systematic review and meta-analysis, *European Child and Adolescent Psychiatry*. https://doi.org/10.1007/s00787-018-1106-3
- Kuntsi, J., Pinto, R., Price, T. S., van der Meere, J. J., Frazier-Wood, A. C. & Asherson, P. (2014) The separation of ADHD inattention and hyperactivity-impulsivity symptoms: Pathways from genetic effects to cognitive impairments and symptoms, *Journal of Abnormal Child Psychology*, 42(1), 127–136. https://doi.org/10.1007/s10802-013-9771-7
- *Langberg, J. M., Dvorsky, M. R., Molitor, S. J., Bourchtein, E., Eddy, L. D., Smith, Z. R., Oddo, L. E. & Eadeh, H. M. (2018) Overcoming the research-to-practice gap: A randomized trial with two brief homework and organization interventions for students with ADHD as implemented by school mental health providers, Journal of Consulting and Clinical Psychology, 86(1), 39–55. https://doi.org/10.1037/ccp0000265
- *Langberg, J. M., Epstein, J. N., Becker, S. P., Girio-Herrera, E. & Vaughn, A. J. (2012) Evaluation of the homework, organization, and planning skills (HOPS) intervention for middle school students with ADHD as implemented by school mental health providers, *School Psychology Review*, 41(3), 342–364.
- *Langberg, J. M., Epstein, J. N., Urbanowicz, C. M., Simon, J. O. & Graham, A. J. (2008) Efficacy of an organization skills intervention to improve the academic functioning of students with attention-deficit/hyperactivity disorder, *School Psychology Quarterly*, 23(3), 407–417. https://doi.org/10.1037/1045-3830.23.3.407
- Le, H. H., Hodgkins, P., Postma, M. J., Kahle, J., Sikirica, V., Setyawan, J., Erder, M. H. & Doshi, J. A. (2014) Economic impact of childhood/adolescent ADHD in a European setting: The Netherlands as a reference case, *European Child & Adolescent Psychiatry*, 23(7), 587–598. https://doi.org/10.1007/s00787-013-0477-8
- Lee, S. S. Y. (2014) Using fuzzy-set qualitative comparative analysis, *Epidemiology and Health*, 36, e2014038. https://doi.org/10.4178/epih/e2014038
- Loe, I. M. & Feldman, H. M. (2007) Academic and educational outcomes of children with ADHD, *Journal of Pediatric Psychology*, 32(6), 643–654. https://doi.org/10.1093/jpepsy/jsl054
- *Looyeh, M. Y., Kamali, K. & Shafieian, R. (2012) An exploratory study of the effectiveness of group narrative therapy on the school behavior of girls with attention-deficit/hyperactivity symptoms, *Archives of Psychiatric Nursing*, 26(5), 404–410. https://doi.org/10.1016/j.apnu. 2012.01.001
- Marco, R., Miranda, A., Schlotz, W., Melia, A., Mulligan, A., Müller, U. et al. (2009) Delay and reward choice in ADHD: An experimental test of the role of delay aversion, *Neuropsychology*, 23(3), 367–380. https://doi.org/10.1037/a0014914
- *McGraw, T. M., Burdette, K. & Chadwick, K. (2004) The effects of a consumer-oriented multimedia game on the reading disorders of children with ADHD. (Charleston, WA, Appalachia Education Laboratory).
- Merrell, C., Sayal, K., Tymms, P. & Kasim, A. (2017) A longitudinal study of the association between inattention, hyperactivity and impulsivity and children's academic attainment at age 11, *Learning and Individual Differences*, 53, 156–161. https://doi.org/10.1016/j.lindif.2016.04.
- Miranda, A., Jarque, S. & Tarraga, R. (2006) Interventions in school settings for students with ADHD, *Exceptionality*, 14(1), 35–52. https://doi.org/10.1207/s15327035ex1401_4.
- Moher, D., Liberati, A., Tetzlaff, J. & Altman, D. G., & Prisma Group (2009) Preferred reporting items for systematic reviews and meta-analyses: The PRISMA statement, *PLoS Medicine*, 6(7), e1000097.
- *Molina, B. S., Flory, K., Bukstein, O. G., Greiner, A. R., Baker, J. L., Krug, V. & Evans, S. W. (2008) Feasibility and preliminary efficacy of an after-school program for middle schoolers with ADHD: A randomized trial in a large public middle school, *Journal of Attention Disorders*, 12(3), 207–217. https://doi.org/10.1177/1087054707311666

- Moore, D. A., Gwernan-Jones, R., Richardson, M., Racey, D., Rogers, M., Stein, K., Thompson-Coon, J., Ford, T. J. & Garside, R. (2016) The experiences of and attitudes toward non-pharmacological interventions for attention-deficit/hyperactivity disorder used in school settings: A systematic review and synthesis of qualitative research, *Emotional and Behavioural Difficulties*, 21(1), 61–82. https://doi.org/10.1080/13632752.2016.1139296
- Moore, D. A., Richardson, M., Gwernan-Jones, R., Thompson-Coon, J., Stein, K., Rogers, M., Garside, R., Logan, S. & Ford, T. J. (2015) Non-pharmacological interventions for ADHD in school settings: An overarching synthesis of systematic reviews, *Journal of Attention Disorders*, https://doi.org/10.1177/1087054715573994.
- Moore, D. A., Russell, A. E., Arnell, S. & Ford, T. J. (2017) Educators' experiences of managing students with ADHD: A qualitative study, *Child: Care, Health and Development*, 43(4), 489–408
- Murray, D. W., Rabiner, D., Schulte, A. & Newitt, K. (2008) Feasibility and integrity of a parent-teacher consultation intervention for ADHD students, *Child & Youth Care Forum*, 37(3), 111–126. https://doi.org/10.1007/s10566-008-9054-6
- National Institute for Health and Care Excellence (March 2018) Attention deficit hyperactivity disorder: diagnosis and management (London, NICE).
- *Omizo, M. M. (1980a) The effects of biofeedback-induced relaxation training in hyperactive adolescent boys, *The Journal of psychology*, 105(1), 131–138. https://doi.org/10.1080/00223980. 1980.9915141
- *Omizo, M. M. (1980b) The effects of relaxation and biofeedback training on dimensions of self concept (DOSC) among hyperactive male children, *Educational Research Quarterly*, 5(1), 22–30.
- *Omizo, M. M. & Michael, W. B. (1982) Biofeedback-induced relaxation training and impulsivity, attention to task, and locus of control among hyperactive boys, *Journal of Learning Disabilities*, 15(7), 414–416. https://doi.org/10.1177/002221948201500708
- Owens, J. S., Holdaway, A. S., Zoromski, A. K., Evans, S. W., Himawan, L. K., Girio-Herrera, E. & Murphy, C. E. (2012) Incremental benefits of a daily report card intervention over time for youth with disruptive behavior, *Behavior Therapy*, 43(4), 848–861. https://doi.org/10.1016/j.be th.2012.02.002
- *Palcic, J. L., Jurbergs, N. & Kelley, M. L. (2009) A comparison of teacher and parent delivered consequences: Improving classroom behavior in low-income children with ADHD, *Child & Family Behavior Therapy*, 31(2), 117–133. https://doi.org/10.1080/07317100902910513
- Pelham, W. E. & Fabiano, G. A. (2008) Evidence-based psychosocial treatments for attention-deficit/hyperactivity disorder, *Journal of Clinical Child & Adolescent Psychology*, 37(1), 184–214. https://doi.org/doi:10.1080/15374410701818681.
- Pfiffner, L. J. (2014) Meta-analysis supports efficacy of behavioral interventions for attention-deficit/hyperactivity disorder-related problems, *Journal of the American Academy of Child & Adoles*cent Psychiatry, 53(8), 830–832. https://doi.org/10.1016/j.jaac.2014.03.006
- *Pfiffner, L. J., Rooney, M., Haack, L., Villodas, M., Delucchi, K. & McBurnett, K. (2016) A randomized controlled trial of a school-implemented school-home intervention for attention-deficit/hyperactivity disorder symptoms and impairment, *Journal of the American Academy of Child & Adolescent Psychiatry*, 55(9), 762–770. https://doi.org/10.1016/j.jaac.2016.05.023
- Purdie, N., Hattie, J. & Carroll, A. (2002) A review of the research on interventions for attention deficit hyperactivity disorder: What works best?, *Review of Educational Research*, 72(1), 61–99. https://doi.org/10.3102/00346543072001061
- Rabiner, D. L., Murray, D. W., Skinner, A. T. & Malone, P. S. (2010) A randomized trial of two promising computer-based interventions for students with attention difficulties, *Journal of Abnormal Child Psychology*, 38(1), 131–142. https://doi.org/10.1007/s10802-009-9353-x
- Ragin, C. C. (1987) The comparative method. Moving beyond qualitative and quantitative strategies (Berkeley, CA, University of California Press).
- Ragin, C. C. (2008) Redesigning social inquiry: Fuzzy sets and beyond (vol. 240) (Chicago, IL, University of Chicago Press). https://doi.org/10.7208/chicago/9780226702797.001.0001

- Ragin, C. C. (2009) Qualitative comparative analysis using fuzzy sets (fsQCA), in: B. Rihoux & C. C. Ragin (Eds) Configurational Comparative Methods: Qualitative comparative analysis (QCA) and related techniques (London, Sage).
- Reale, L., Bartoli, B., Cartabia, M., Zanetti, M., Costantino, M. A., Canevini, M. P., Termine, C. & Bonati, M. (2017) Comorbidity prevalence and treatment outcome in children and adolescents with ADHD, European Child & Adolescent Psychiatry, 26(12), 1443–1457. https://doi.org/10.1007/s00787-017-1005-z
- Richardson, M., Moore, D. A., Gwernan-Jones, R., Thompson-Coon, J., Ukoumunne, O., Rogers, M. et al. (2015) Non-pharmacological interventions for attention-deficit/hyperactivity disorder (ADHD) delivered in school settings: Systematic reviews of quantitative and qualitative research, *Health Technology Assessment*, 19(45), 1–470.
- Rihoux, B. (2006) Qualitative comparative analysis (QCA) and related systematic comparative methods: Recent advances and remaining challenges for social science research, *International Sociology*, 21(5), 679–706. https://doi.org/10.1177/0268580906067836
- Rihoux, B. & Ragin, C. C. (2008) Configurational comparative methods: Qualitative comparative analysis (QCA) and related techniques (vol. 51) (Thousand Oaks, CA, Sage).
- *Rivera, E. & Omizo, M. M. (1980) The effects of relaxation and biofeedback on attention to task and impulsivity among male hyperactive children, *The Exceptional Child*, 27(1), 41–51. https://doi.org/10.1080/0156655800270104
- Russell, G., Rodgers, L. R., Ukoumunne, O. C. & Ford, T. (2014) Prevalence of parent-reported ASD and ADHD in the UK: Findings from the Millennium Cohort Study, *Journal of Autism and Developmental Disorders*, 44(1), 31–40. https://doi.org/10.1007/s10803-013-1849-0
- Sayal, K., Merrell, C., Tymms, P. & Kasim, A. (2015) Academic outcomes following a school-based RCT for ADHD: 6-Year Follow-Up, *Journal of Attention Disorders*. https://doi.org/10.1177/1087054714562588
- Sayal, K., Prasad, V., Daley, D., Ford, T. & Coghill, D. (2017) ADHD in children and young people: Prevalence, care pathways, and service provision, *The Lancet Psychiatry*, 5(2), 175–186.
- Schneider, C. Q. & Wagemann, C. (2012) Set-theoretic methods for the social sciences: A guide to qualitative comparative analysis (Cambridge, Cambridge University Press). https://doi.org/10.1017/cbo9781139004244
- *Seeley, J. R., Small, J. W., Walker, H. M., Feil, E. G., Severson, H. H., Golly, A. M. & Forness, S. R. (2009) Efficacy of the first step to success intervention for students with attention-deficit/ hyperactivity disorder, *School Mental Health*, 1(1), 37–48. https://doi.org/10.1007/s12310-008-9003-4
- Shaw, M., Hodgkins, P., Caci, H., Young, S., Kahle, J., Woods, A. G. & Arnold, L. E. (2012) A systematic review and analysis of long-term outcomes in attention deficit hyperactivity disorder: Effects of treatment and non-treatment, *BMC Medicine*, 10, 99. https://doi.org/10.1186/1741-7015-10-99
- Sherman, J., Rasmussen, C. & Baydala, L. (2008) The impact of teacher factors on achievement and behavioural outcomes of children with attention deficit/hyperactivity disorder (ADHD): A review of the literature, *Educational Research*, 50(4), 347–360. https://doi.org/10.1080/00131880802499803
- Silverman, W. K. & Hinshaw, S. P. (2008) The second special issue on evidence-based psychosocial treatments for children and adolescents: A 10-year update, *Journal of Clinical Child & Adolescent Psychology*, 37(1), 1–7. https://doi.org/10.1080/15374410701817725
- Sonuga-Barke, E. (2003) The dual pathway model of AD/HD: An elaboration of neuro-developmental characteristics, *Neuroscience & Biobehavioral Reviews*, 27(7), 593–604. https://doi.org/doi:10.1016/j.neubiorev.2003.08.005.
- Sonuga-Barke, E., Brandeis, D., Cortese, S., Daley, D., Ferrin, M., Holtmann, M. et al. (2013) Nonpharmacological interventions for ADHD: Systematic review and meta-analyses of randomized controlled trials of dietary and psychological treatments, *American Journal of Psychiatry*, 170(3), 275–289. https://doi.org/doi10.1176/appi.ajp.2012
- *Steiner, N. J., Frenette, E. C., Rene, K. M., Brennan, R. T. & Perrin, E. C. (2014a) Neurofeed-back and cognitive attention training for children with attention-deficit hyperactivity disorder

- in schools, Journal of Developmental & Behavioral Pediatrics, 35(1), 18–27. https://doi.org/10.1097/dbp.00000000000000000
- Steiner, N. J., Frenette, E. C., Rene, K. M., Brennan, R. T. & Perrin, E. C. (2014b) In-school neurofeedback training for ADHD: Sustained improvements from a randomized control trial, *Pediatrics*, 133(3), 483–492. https://doi.org/10.1542/peds.2013-2059
- *Steiner, N. J., Sheldrick, R. C., Gotthelf, D. & Perrin, E. C. (2011) Computer-based attention training in the schools for children with attention deficit/hyperactivity disorder: A preliminary trial, *Clinical Pediatrics*, 50(7), 615–622. https://doi.org/10.1177/0009922810397887
- Sterne, J. A., Sutton, A. J., Ioannidis, J. P., Terrin, N., Jones, D. R., Lau, J. & Tetzlaff, J. (2011) Recommendations for examining and interpreting funnel plot asymmetry in meta-analyses of randomised controlled trials, *British Medical Journal*, 343, d4002. https://doi.org/10.1136/ bmj.d4002
- Tarver, J., Daley, D. & Sayal, K. (2014) Attention-deficit hyperactivity disorder (ADHD): An updated review of the essential facts, *Child: Care, Health and Development*, 40(6), 762–774. https://doi.org/10.1111/cch.12139.
- Telford, C., Green, C., Logan, S., Langley, K., Thapar, A. & Ford, T. (2013) Estimating the costs of ongoing care for adolescents with attention-deficit hyperactivity disorder, *Social Psychiatry and Psychiatric Epidemiology*, 48(2), 337–344. https://doi.org/10.1007/s00127-012-0530-9
- Thomas, J., O'Mara-Eves, A. & Brunton, G. (2014) Using qualitative comparative analysis (QCA) in systematic reviews of complex interventions: A worked example, *Systematic Reviews*, 3, 67. https://doi.org/10.1186/2046-4053-3-67
- Thomas, R., Sanders, S., Doust, J., Beller, E. & Glasziou, P. (2015) Prevalence of attention-deficit/ hyperactivity disorder: A systematic review and meta-analysis, *Pediatrics*, 135(4), e994–e1001. https://doi.org/10.1542/peds.2014-3482
- Trout, A. L., Lienemann, T. O., Reid, R. & Epstein, M. H. (2007) A review of non-medication interventions to improve the academic performance of children and youth with ADHD, *Remedial and Special Education*, 28(4), 207–226. https://doi.org/10.1177/07419325070280040201
- Tymms, P. & Merrell, C. (2006) The impact of screening and advice on inattentive, hyperactive and impulsive children, *European Journal of Special Needs Education*, 21(3), 321–337. https://doi.org/10.1080/08856250600810856
- Washbrook, E., Propper, C. & Sayal, K. (2013) Pre-school hyperactivity/attention problems and educational outcomes in adolescence: Prospective longitudinal study, *The British Journal of Psychiatry*, 203(4), 265–271. https://doi.org/10.1192/bjp.bp.112.123562
- Wehmeier, P. M., Schacht, A. & Barkley, R. A. (2010) Social and emotional impairment in children and adolescents with ADHD and the impact on quality of life, *Journal of Adolescent health*, 46 (3), 209–217. https://doi.org/10.1016/j.jadohealth.2009.09.009
- Willis, W. G., Weyandt, L. L., Lubiner, A. G. & Schubart, C. D. (2011) Neurofeedback as a treatment for attention-deficit/hyperactivity disorder: A systematic review of evidence for practice, fournal of Applied School Psychology, 27(3), 201–227. https://doi.org/10.1080/15377903.2011. 590746
- Wolraich, M. L., Lambert, E. W., Bickman, L., Simmons, T., Doffing, M. A. & Worley, K. A. (2004) Assessing the impact of parent and teacher agreement on diagnosing attention-deficit hyperactivity disorder, *Journal of Developmental & Behavioral Pediatrics*, 25(1), 41–47. https://doi.org/10.1097/00004703-200402000-00007
- Zwi, M., Jones, H., Thorgaard, C., York, A. & Dennis, J. A. (2011, December 7) Parent training interventions for attention deficit hyperactivity disorder (ADHD) in children aged 5 to 18 years. *The Cochrane Library*, (12): CD003018. https://doi.org/10.1002/14651858.cd 003018.pub3. Review

Appendix 1: PsycINFO search strategy

```
1 exp attention deficit disorder with hyperactivity/(11098)
2 ADHD.ti,ab. (14279)
3 ADHS.ti,ab. (46)
4 ADDH.ti,ab. (129)
5 attention deficit.ti,ab. (16587)
6 hyperactiv*.ti,ab. (23610)
7 (hyper adj1 activ*).ti,ab. (69)
8 (Conduct adj3 (problem* or difficult* or disorder* or issue*)).ti,ab. (7625)
9 (Attention adj3 (problem* or difficult* or disorder* or issue*)).ti,ab. (20840)
10 hyperk*.ti,ab. (1471)
11 minimal brain.ti,ab. (686)
12 inattenti*.ti,ab. (4334)
13 impulsiv*.ti,ab. (13115)
14 restless*.ti,ab. (2497)
15 overactiv*.ti,ab. (1461)
16 or/1-15 (54049)
17 school*.ti,ab. (220799)
18 college*.ti,ab. (85771)
19 nurser*.ti,ab. (2859)
20 preschool*.ti,ab. (26400)
21 kindergarten*.ti,ab. (10621)
22 classroom*.ti,ab. (50276)
23 elementary.ti, ab. (29135)
24 education* setting*.ti,ab. (3690)
25 ((education* or behavio?r*) adj unit*).ti,ab. (311)
26 education* establishment*.ti,ab. (112)
27 education* system*.ti,ab. (4486)
28 learning environment*.ti,ab. (7200)
29 learning establishment*.ti,ab. (4)
30 teaching environment*.ti,ab. (210)
31 teaching establishment*.ti,ab. (6)
32 teacher*.ti,ab. (105288)
33 early years.ti,ab. (2190)
34 foundation stage.ti,ab. (67)
35 summer treatment program*.ti,ab. (48)
36 breakfast club*.ti,ab. (13)
37 holiday club*.ti,ab. (2)
38 pupil*.ti,ab. (13914)
39 student*.ti,ab. (306201)
40 or/17-39 (519640)
41 intervention*.ti,ab. (187941)
42 strateg*.ti,ab. (185305)
43 program*.ti,ab. (234366)
44 project*.ti,ab. (82197)
```

Appendix 1. (Continued)

```
45 train*.ti,ab. (185259)
46 support*.ti,ab. (360119)
47 therap*.ti,ab. (235922)
48 (Behavio?r* adj2 (management or modification* or medicine or treatment*)).ti,
   ab. (19574)
49 (education* adj2 (management or modification* or treatment*)).ti,ab. (2943)
50 (classroom adj2 (management or modification* or treatment*)).ti,ab. (1537)
51 (playground adj2 (management or modification*)).ti,ab. (1)
52 (psychosocial adj2 (management or modification* or treatment*)).ti,ab. (2405)
53 (cognitive adj2 (management or modification* or treatment*)).ti,ab. (5790)
54 behavio?r change technique*.ti,ab. (75)
55 bct*.ti,ab. (195)
56 exercise*.ti,ab. (34126)
57 (social adj2 play).ti,ab. (1451)
58 (free adj2 play).ti,ab. (2026)
59 (physical adj2 (education or activit*)).ti,ab. (16433)
60 meditat*.ti,ab. (4434)
61 class* size*.ti,ab. (854)
62 seating.ti,ab. (596)
63 incredible years.ti,ab. (106)
64 Triple P.ti, ab. (141)
65 good behavio?r game.ti,ab. (62)
66 123 magic.ti,ab. (0)
67 place2be.ti,ab. (3)
68 reinforcement.ti,ab. (27920)
69 punishment*.ti,ab. (10232)
70 response cost.ti,ab. (449)
71 time out.ti,ab. (1242)
72 reward*.ti,ab. (30548)
73 prize*.ti,ab. (1481)
74 privilege*.ti,ab. (6354)
75 teacher pupil relationship*.ti,ab. (66)
76 teacher student relationship*.ti,ab. (445)
77 (Family adj2 school adj (partnership* or relationship* or involvement)).ti,ab.
   (221)
78 (Parent adj2 school adj (partnership* or relationship* or involvement)).ti,ab.
   (118)
79 (school adj2 parent adj (partnership* or relationship* or involvement)).ti,ab.
   (118)
80 (home adj2 school adj (partnership* or relationship* or involvement)).ti,ab. (201)
81 rule*.ti,ab. (36823)
82 (routine or routines).ti,ab. (18697)
83 contingent attention.ti,ab. (34)
84 daily report*.ti,ab. (248)
```

Appendix 1. (Continued)

```
85 think* time.ti,ab. (44)
86 extra time.ti,ab. (201)
87 quiet.ti,ab. (3201)
88 indoor pass.ti,ab. (0)
89 verbal correction*.ti,ab. (14)
90 instruct*.ti,ab. (82292)
91 clear commands.ti,ab. (3)
92 social stor*.ti,ab. (142)
93 (weigh* adj2 (jacket* or vest* or belt*)).ti,ab. (31)
94 (lesson adj2 structure*).ti,ab. (50)
95 (goal* adj3 setting).ti,ab. (4304)
96 (target* adj3 setting).ti,ab. (231)
97 behavio?r book.ti,ab. (2)
98 (peer adj2 (support or tutor*)).ti,ab. (2862)
99 champion*.ti,ab. (1581)
100 mentor*.ti,ab. (8142)
101 counsell*.ti,ab. (8376)
102 coach*.ti,ab. (7875)
103 cwpt.ti,ab. (47)
104 computer*.ti,ab. (59337)
105 ICT.ti,ab. (1444)
106 (information adj2 technology).ti,ab. (3789)
107 social skills.ti,ab. (8876)
108 social problem solving.ti,ab. (1149)
109 life skills.ti,ab. (1179)
110 (anger adj2 (strateg* or manag* or modification*)).ti,ab. (1099)
111 CBT.ti,ab. (5834)
112 cognitive behavio?r*.ti,ab. (23399)
113 worksheet*.ti,ab. (815)
114 timer*.ti,ab. (499)
115 break*.ti,ab. (20036)
116 headphone*.ti,ab. (453)
117 music.ti,ab. (15813)
118 timetable*.ti,ab. (425)
119 ((individual or screen*) adj3 (desk* or table*)).ti,ab. (60)
120 traffic light*.ti,ab. (119)
121 whole class.ti,ab. (512)
122 breakfast club*.ti,ab. (13)
123 holiday club*.ti,ab. (2)
124 workshop*.ti,ab. (9658)
125 ((self or personal) adj2 organis*).ti,ab. (309)
126 selfmanage.ti,ab. (0)
127 self manage.ti,ab. (141)
128 role play.ti,ab. (1841)
```

Appendix 1. (Continued)

- 129 roleplay.ti,ab. (39)
- 130 multimodal.ti,ab. (4515)
- 131 multi agency.ti,ab. (394)
- 132 (chunk* or chunking).ti,ab. (1068)
- 133 brain gym.ti,ab. (15)
- 134 (stress adj2 (toy* or ball*)).ti,ab. (4)
- 135 circle time.ti,ab. (69)
- 136 transition.ti,ab. (26001)
- 137 cube box.ti,ab. (1)
- 138 curriculum.ti,ab. (26474)
- 139 remedial teaching.ti,ab. (89)
- 140 or/41-139 (1296528)
- 141 16 and 40 and 140 (6584)
- 142 limit 141 to yr = "1980-Current" (6235)

Appendix 2: Intervention categories, description and examples

Intervention category	Description	Included interventions
Combined Interventions	Interventions included more than one main component and therefore could not be categorised as one of the other intervention types although all of these combined interventions included at least one of the other categories.	The eight combined interventions most often included study and organisational skills training, with five studies including this component (Molina et al., 2008; Evans et al., 2011, 2014, 2016; Pfiffner et al., 2016). However, they all also included social skills training, which was not seen as a category on its own. The combined interventions that did not include study and organisational skills training either included self-monitoring and another component (McGraw et al., 2004; Looyeh et al., 2012) or a daily report card with parent training and behaviour modification strategies (Seeley et al., 2009). Across the combined interventions, five studies included behaviour modification strategies (Molina et al., 2008; Seeley et al., 2009; Evans et al., 2011, 2016; Pfiffner et al., 2016).

Appendix 2. (Continued)

Intervention category	Description	Included interventions
Cognitive Training	Cognitive training typically includes exercises to improve attention, working memory and impulsivity which provide ongoing feedback to promote correct responses.	The three studies investigating cognitive training all used different computer programs measuring impact on cognitive skills and ADHD symptoms in particular. (Steiner et al., 2011, 2014a; Egeland et al., 2013)
Daily Report Card	Daily report cards involve individual targets agreed and shared with the recipient and then typically a teacher will monitor progress against the target and record this on a physical card. Most often this card is taken home where parents or carers provide agreed rewards if goals have been achieved. An additional mechanism is the communication between home and school.	The two studies that investigated daily report cards differed in terms of the amount that the daily report card was teacher-directed and whether rewards were provided. Fabiano et al. (2010) included support and training for teachers and parents from consultants, with home-based rewards agreed. The other study reported across different articles, investigated the difference between daily report cards that included parent rewards, another treatment group where the teachers provided the rewards contingent on performance and a final treatment group where no rewards were provided according to progress against the targets on the report card (Palcic et al., 2009; Jurbergs et al., 2010). This study therefore investigated the importance of the reward component, while comparing each version of the report card to a no treatment control group.

Appendix 2. (Continued)

Intervention category	Description	Included interventions
Neurofeedback	Neurofeedback attempts to train participants to increase their beta waves (which represent an attentive state) and suppress their theta waves (which represent a drowsy state). It often provides immediate auditory and visual feedback regarding their level of attention during each exercise. Neurofeedback therefore trains users to monitor and change their brainwave patterns, leading to behavioural changes.	All eight studies involved the use of equipment that would measure participants' brain waves and then participants are encouraged to manipulate the readings by attending to a stimulus or relaxing. In the studies conducted in the 1980s participants were trained in ways to manipulate the actual EMG index (Omizo, 1980a,b; Rivera & Omizo, 1980; Omizo & Michael, 1982; Denkowski et al., 1983; Denkowski & Denkowski, 1984). In more recent studies the intervention is presented as a computer game where a character on the screen can be manipulated according to their attention measures (Steiner et al., 2011, 2014a).
Relaxation	The two relaxation interventions aimed to help participants to relax but had very different formats.	One intervention involved listening to an audio tape that provided progressive relaxation and guided exercises (Denkowski & Denkowski, 1984) aiming to improve academic attainment and self-control. The other intervention involved massage sessions aiming to improve mood, stress and behaviour. (Khilnani et al., 2003).
Self-monitoring	The two interventions fitting the self-monitoring category had in common that participants were expected to apply their training in order to take ownership of applying skills and recognising challenges.	The intervention used in Cloward (2003) was simpler as participants monitored whether they were on and off task at certain points, therefore encouraging on task behaviour and monitoring of this. Bloomquist et al. (1991) was a more detailed intervention that involved parents, teachers and children with the goal of training problem solving skills and helping children recognise when to apply this.

Appendix 2. (Continued)

Intervention category	Description	Included interventions
Study and Organisational Skills Training	Five studies included interventions that taught children skills needed to develop their academic work and organisation. Sometimes this focused exclusively on school work, but some interventions also focused on homework skills.	The interventions reported in the five studies differed in terms of their timing, format and who delivered the intervention, even though the content of interventions in terms of developing study skills. Two interventions took place after school (Langberg et al., 2008; Evans et al., 2016). Two interventions were delivered by teachers (Evans et al., 2016; Iseman et al., 2011), whereas two studies included interventions delivered by school mental health practitioners (Langberg et al., 2012, 2018). Most of the interventions were delivered in a one-on-one format, although Langberg et al. (2008) included group components and Iseman and Naglieri (2011) was a group intervention.
Task Modification	Task modification interventions referred to those where the school curriculum was changed for children with ADHD.	Cassar and Jang (2010) examined the use of a game-based approach to teaching spelling and word recognition. Chacona (2008) investigated the effects of the world music drumming curriculum, which is designed to increase communication and social skills through a music curriculum.

Appendix 3: QCA data table and criteria for coding

	Study	Behaviour	Self-		Classroom	One-to-one	Teacher		Total	Effective
Case	skills	modification	regulation	Personalised	delivery	delivery	delivers	Relationships	Hours	academic
furbergs et al., 2010 NPC	0	0	0.67	0	1	1	1	0.33	0	0.992
Jurbergs et al., 2010 PC	0	0.67	0.67	0.67	1	1	1	0.33	0	0.983
Palcic Jurbergs 2009 TC	0	0.67	0.67	0.67	1	1	1	0.33	0	0.982
Langberg et al., 2012;	1	0.67	1	0	0	1	0	0.33	0.33	0.977
Denkowski et al., 1983;	0	0	0.67	0	0	1	0	0	0	0.882
Langberg et al., 2018 CHIEF	П	0.67	0.67	0.67	0	1	0	0.33	0.33	0.702
Molina et al., 2008;	1	1	1	0.67	0	0.67	0	1	1	0.697
Evans et al., 2014;	_	0.67	1	0.67	0	0.67	0	1	_	0.609
Denkowski &	0	0	0.67	0	0	-	0	0	0	0.585
Denkowski, 1984										
Neurofeedback										
Pfiffner et al., 2016;	П	1	0.67	0.67	0.33	0.33	0	1	0.67	0.585
Fabiano et al., 2010;	0	1	0.67	0.67	1	1	0.67	1	0.67	0.475
McGraw et al., 2004;	0	0	0	0	0	0	0	0	0	0.475
Langberg et al., 2018 HOPS	П	0.67	1	0	0	1	0	0.33	0.33	0.439
Langberg et al., 2008;	П	1	0.67	0	0	0.33	0	0.33	0.67	0.346
Seeley et al., 2009;	П	1	1	0.67	1	0.33	0.67	1	-	0.335
Iseman & Naglieri, 2011:	0	0	0.33	0	1	0	1	0	0	0.202
Evans et al., 2016 CHP after school	-	0.67	1	0.67	0	0.33	0	1	1	0.179

Appendix 3. (Continued)

Case	Study Bels skills mod	Behaviour modification	Self- regulation	Classroom Personalised delivery	Classroom delivery	Classroom One-to-one Teacher delivery delivers delivers	Teacher	Total Relationships Hours	Total Hours	Effective academic
Egeland et al., 2013;	0	0.67	0	0.67	0	1	0.67	0	0.67	0.134
Cassar & Jang, 2010;	0	0	0	0	1	0.67	1	0.33	0.67	0.072
Denkowski &	0	0	0.33	0	0	0	0	0	0	0.046
Denkowski, 1984										
Relaxation										
Evans et al., 2016 CHP	1	0.33	0.67	1	0	1	0.67	1	0.33	0.043
mentoring										
Evans et al., 2011	1	0.67	1	0.67	0	0.33	0	1	1	0.003

Condition	Coding	Criteria
Study Skills Trained	1	Study skills component of intervention, including homework/school material organisation
	0	No study skills component
Behaviour Modification	1	Major behaviour modification part of intervention
	0.67	Rewards etc. as part of intervention adherence
	0	No behaviour modification component
Self-regulation	1	The intervention has participants both monitor and control their behaviour
	0.67	The intervention only includes monitoring or control of behaviour (students aim to control behaviour in response to monitoring by staff/deliverer)
	0.33	Unclear if intervention involves self-regulation, but aims to improve this type of outcome. Or optional self-monitoring.
	0	The intervention does not involve any self-regulation
Personalised intervention	1	Intervention is delivered in different ways in response to the individual recipient
	0.67	Intervention can be tailored to individual needs
	0	No personalisation, everyone receives the same
Delivered in classroom	1	Delivered in regular classroom during class time
	0.67	Delivered in classroom, not a regular class
	0.33	Only part of school-based part of intervention in classroom
	0	Not delivered in classroom (or after school programme)
Delivered 1-1	1	Intervention deliverer and recipient meet 1-1
	0.67	Much of intervention 1-1
	0.33	Less than half 1-1
	0	None 1-1
Teacher delivers	1	Teacher delivers intervention
	0.67	Teacher delivers some of intervention, or "teacher or other staff member" delivers
	0	Teacher does not deliver
Relationships	1	At least some of intervention directly intends to improve recipient's relationship with school staff or peers
	0.67	It is clear that indirectly the intervention is going to strengthen relationships with school staff or peers
	0.33	As part of the intervention the recipient works with a member of school staff or peers, but there is no sign that relationships improve (or getting along with peers target on DRC)
	0	No relationships in school are likely to be improved by the intervention
Total hours	1	30 + hours
	0.67	10 + hours
	0.33	5 + hours
	0	<5 hours

Notes: NPC = no parent consequences, PC = parent consequences, TC = teacher consequences, HOPS = homework, organisation, and planning skills, CHIEF = completing homework by improving efficiency and focus.